WIREFLOW

Design by Arik Levy.

Reference 0309.

Application Hanging lamps

Installation type Surface

Description



Led 2700K CRI >80 1961 Im 109 Im/W Driver included: CC - Constant Current 350 mA 100-240V 50/60Hz

ficha.fichatecnicaproducto.regulacion.opcional SMART

Physical characteristics

2 Box / 0.09 x 1.16 x 1.13 m. / Vol. 0.2100 m³ / Gross weight 11.2 kg. / Net weight 10.1 kg.

Installation and assembly Please, see the installation manual

Light distribution

General lighting

Lamp for general lighting that equally distributes the light in all directions.

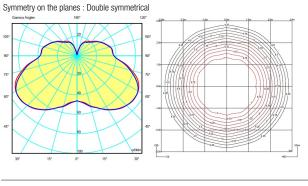


Photometric data

Efficiency: 40.11% Coordinate system : CG Total flux : 1961 Maximum value : 53.86

Light position : C=15.00 G=55.00

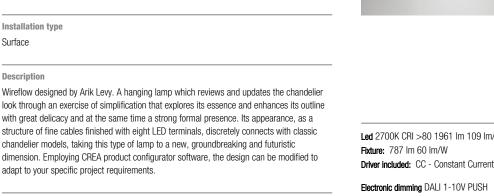
Isolux : Floor Light position : X=0.00m Y=0.00m Z=2.50m



Certificates

Total 17.9 W





Diffuser

Pressed-glass diffuser

adapt to your specific project requirements.

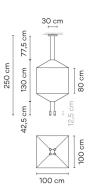
Materials Diffuser: Glass Body: Aluminum Horizontal rods: Steel Ceiling rose: Steel



0309-04 Black lacquer (RAL 9005)

chandelier models, taking this type of lamp to a new, groundbreaking and futuristic

Sketch



Electrical characteristics 4 x LED 4.5W 350mA

