Niagara Meander

REFERENCE CT3378/38/A+A



DESCRIPTION

Inspired by the Niagara falls magnificence, this collection embraces the tenacious and raw side of nature, with a very close visual density of its inspirational waterfall through the glass pieces. The solid glass presence represents the untamed motion of water shaped, completed with organic patterns in a game of transparency and opacity, a characteristic that counteracts inertia and enhances movement. The metal structure follows the main concept with vines in a never ending fluid motion. Ideal for horizontal displays of contemporary style interiors.

Finish shown here Metal FP | Glass 10

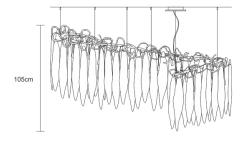
Designed and produced by hand in Portugal.

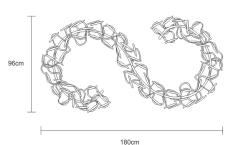
Serip reserves the right to make changes or improvements at any time it deems useful to guarantee the highest quality standards for its products.

Hand-finished, some variations may occur.

All the glass models are designed by Serip and exclusively handmade produced, establishing a unique and prestigious feature of the glass handwork art. For this reason, there is the possibility of variation in measures, weight, colour and shape represented.

TECHNICAL DRAWING





SERIP

TECHNICAL SPECIFICATIONS

MEASUREMENTS

FIXTURE SIZE & WEIGHT Width 96.00cm / 38.00in Height 105.00cm / 41.00in Lenght 181.00cm / 71.00in

OAH Overall Heigth Min 120.00cm / 47.00in OAH Overall Heigth Max 390.00cm / 154.00in Weight 102.00kg / 225.00lb

PACKAGE SIZE & WEIGHT

(m)Package 1/2 1.18m x 1.00m x 1.20m = 1.42CBM

(in)Package 1/2 0.46in x 0.39in x 0.47in =50.10ft³

(m)Package 2/2 1.18m x 1.00m x 1.20m =1.20CBM

(in)Package 2/2 0.46in x 0.39in x 0.47in = 50.20ft³

ELECTRIC FEATURE

Installation Ceilling IP degree IP 20

220-240V 50Hz-60Hz Max Power Consuption 228W Light Sources 38 x G9 Max 6W

Included Sources
Light Sources
38 x G9 LED 2W
Lumens 8740lm
Kelvin 3000
CRI 80

Optional Sources Light Sources 38 x G9 LED 3W Lumens 11400lm Kelvin 3000 CRI 80

110-120V 50Hz-60hZ Max Power Consuption 228W Light Sources 38 x G9 Max 6W

CERTIFICATIONS











CARE INSTRUCTIONS

Due to the nature of our exquisite hand applied finishes, wipe clean with a soft, dry cloth or static duster must be used to clean the fixture.

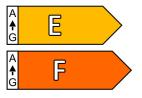
Always avoid the use of harsh chemicals or abrasive cleaners as they may cause damage to the fixture's finish.

Cleaning is limited to the outer surfaces, shades or glass. It is important to ensure that no moisture enters the terminal compartment or reaches any live parts.

As our products are subject to technical modifications, we cannot guarantee, that all information is always up to date. Please contact our <u>technical department</u> with any queries.

ENERGY RATING

This luminaire allows lights sources with energy efficiency class



OPTIONAL FINISHES

GLASS FINISHES



