SERIP

Nenufar Water Lily Small

REFERENCE CT3229/43



DESCRIPTION

Ethereal and whimsical, the Nenufar Collection stands closely connected to its direct inspiration, the aqueous nature. Beyond its particular dense structure and closed shape in some designs, it seeks an uncanny levitating sense, allowing multiple perspectives through the carefully crafted Murano glass pieces. Through the glass specifications, the Nenufar achieves diffuse lighting providing an alluring romantic sense, reminiscent of the natural beauty of nature. Ideal for delicate interiors of vertical architecture.

Finish shown here Metal FP | Glass 06

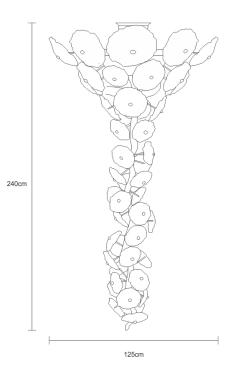
Designed and produced by hand in Portugal.

Serip reserves the right to make changes or improvements at any time it deems useful to guarantee the highest quality standards for its products.

Hand-finished, some variations may occur.

All the glass models are designed by Serip and exclusively handmade produced, establishing a unique and prestigious feature of the glass handwork art. For this reason, there is the possibility of variation in measures, weight, colour and shape represented.

TECHNICAL DRAWING



SERIP

TECHNICAL SPECIFICATIONS


MEASUREMENTS

FIXTURE SIZE & WEIGHT Diameter 125.00cm / 49.00in Height 240.00cm / 94.00in Weight 77.00kg / 170.00lb

<u>PACKAGE SIZE & WEIGHT</u> (m)Package 1/2 0.86m x 0.90m x 2.55m =1.97CBM (in)Package 1/2 0.34in x 0.35in x 1.00in

=69.60ft³

CERTIFICATIONS



ELECTRIC FEATURE

Installation Ceilling IP degree IP 20

220-240V 50Hz-60Hz Max Power Consuption 1720W Light Sources 43 x G9 Max 40W

Included Sources Light Sources 43 x G9 LED 2W Lumens 9890lm Kelvin 3000 CRI 80

Optional Sources Light Sources 43 x G9 LED 3W Lumens 12900lm Kelvin 3000 CRI 80

110-120V 50Hz-60hZ Max Power Consuption 1075W Light Sources 43 x G9 Max. 25W

CARE INSTRUCTIONS

Due to the nature of our exquisite hand applied finishes, wipe clean with a soft, dry cloth or static duster must be used to clean the fixture.

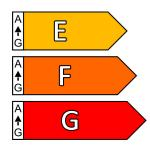
Always avoid the use of harsh chemicals or abrasive cleaners as they may cause damage to the fixture's finish.

Cleaning is limited to the outer surfaces, shades or glass. It is important to ensure that no moisture enters the terminal compartment or reaches any live parts.

As our products are subject to technical modifications, we cannot guarantee, that all information is always up to date. Please contact our technical department with any queries.

ENERGY RATING

This luminaire allows lights sources with energy efficiency class





OPTIONAL FINISHES

GLASS FINISHES



White (37)

Clear (10) Bright Gold (06)

METAL FINISHES













Copper (CO)

Silver (FP)

Silver/White Lead (CH) Patina (FP/PB)

Palladium (PL)

Black (PR) Gold/White Patina (FO/PB)

Gold (FO)



Talha (TA)

