Liquid Drip Quadruplet

REFERENCE CT3313/4



DESCRIPTION

Pure and dazzling, the Liquid collection presents itself intentionally as a dense design. The vast branched pattern surrounds a considerable-sized glass piece just as an embrace of nature, where the movement of the structure tries to reach the fall of a drop of water. Due to the steel cable solution, the Liquid collection is ideal for situations that require some structure and magnificence, achieving a status of lighting sculpture. Ideal for contemporary interiors, framing perfectly in a vertical display.

Finish shown here Metal CH | Glass 10

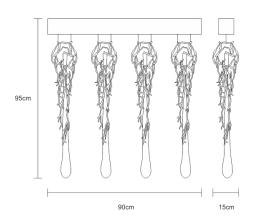
Designed and produced by hand in Portugal.

Serip reserves the right to make changes or improvements at any time it deems useful to guarantee the highest quality standards for its products.

Hand-finished, some variations may occur.

All the glass models are designed by Serip and exclusively handmade produced, establishing a unique and prestigious feature of the glass handwork art. For this reason, there is the possibility of variation in measures, weight, colour and shape represented.

TECHNICAL DRAWING



TECHNICAL SPECIFICATIONS

MEASUREMENTS

FIXTURE SIZE & WEIGHT Width 15.00cm / 6.00in Height 80.00cm / 31.00in Lenght 90.00cm / 35.00in

OAH Overall Heigth Min 95.00cm / 37.00in OAH Overall Heigth Max 385.00cm / 152.00in Light Sources

Weight 13.00kg / 29.00lb

PACKAGE SIZE & WEIGHT

(m)Package 1/2 0.95m x 0.60m x 0.95m =0.54CBM

(in)Package 1/2 0.37in x 0.24in x 0.37in =19.10ft3

ELECTRIC FEATURE

Installation Ceilling IP degree IP 20

220-240V 50Hz-60Hz **Max Power Consuption 200W** 4 x GU10 Max 50W

Included Sources Light Sources 4 x GU10 LED 6W Lumens 920lm Kelvin 3000 **CRI** 90

110-120V 50Hz-60hZ **Max Power Consuption 200W Light Sources** 4 x GU10 Max 50W

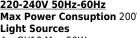
CARE INSTRUCTIONS

Due to the nature of our exquisite hand applied finishes, wipe clean with a soft, dry cloth or static duster must be used to clean the fixture.

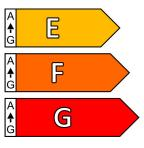
Always avoid the use of harsh chemicals or abrasive cleaners as they may cause damage to the fixture's finish.

Cleaning is limited to the outer surfaces, shades or glass. It is important to ensure that no moisture enters the terminal compartment or reaches any live parts.

As our products are subject to technical modifications, we cannot guarantee, that all information is always up to date. Please contact our <u>technical department</u> with any queries.







This luminaire allows lights sources with energy

ENERGY RATING

efficiency class

CERTIFICATIONS










OPTIONAL FINISHES

GLASS FINISHES



Note The canopy has only the base finish colour. The metal finish is without patina or texture of another tone. Except for Talha and Black finishes.