Bijout Bowl

REFERENCE PL338/6



DESCRIPTION

As delicate as nature itself, the Bijout Collection is divided between romance and extravagance. The soft glass pieces are designed to contrast directly with the complex and detailed bronze structure, creating a perfect balance between light and movement, a dualism that presents endless possibilities of colours and sizes, guaranteeing refinement to any interior design concept. The extreme subtlety of the Bijout collection is ideal to make any dining table stand out, adapting to classic and modern interiors.

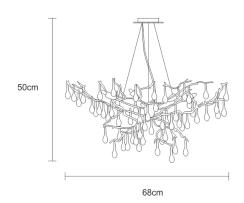
Designed and produced by hand in Portugal.

Serip reserves the right to make changes or improvements at any time it deems useful to guarantee the highest quality standards for its products.

Hand-finished, some variations may occur.

All the glass models are designed by Serip and exclusively handmade produced, establishing a unique and prestigious feature of the glass handwork art. For this reason, there is the possibility of variation in measures, weight, colour and shape represented.

TECHNICAL DRAWING



TECHNICAL SPECIFICATIONS

MEASUREMENTS

FIXTURE SIZE & WEIGHT
Diameter 68.00cm / 27.00in
Height 35.00cm / 14.00in
OAH Overall Heigth Min 50.00cm / 20.00in
OAH Overall Heigth Max 325.00cm / 128.00in
Weight 6.00kg / 13.00lb

PACKAGE SIZE & WEIGHT
(m)Package 1/2 0.95m x 0.50m x 0.95m
=0.45CBM
(in)Package 1/2 0.37in x 0.20in x 0.37in
=15.90ft³
Weight 1/2 40.00kg / 88.00lb (aprox.)

Included Sources
Light Sources
6 x G9 LED 2W
Lumens 1380Im

Optional Sources Light Sources 6 x G9 LED 3W Lumens 1800lm Kelvin 3000 CRI 80

Kelvin 3000 CRI 80

110-120V 50Hz-60hZ Max Power Consuption 240W Light Sources 6 x G9 Max 40W

CERTIFICATIONS









ELECTRIC FEATURE

Installation Ceilling IP degree IP 20

220-240V 50Hz-60Hz Max Power Consuption 240W Light Sources 6 x G9 Max 40W

CARE INSTRUCTIONS

Due to the nature of our exquisite hand applied finishes, wipe clean with a soft, dry cloth or static duster must be used to clean the fixture.

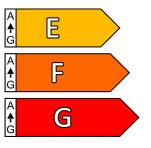
Always avoid the use of harsh chemicals or abrasive cleaners as they may cause damage to the fixture's finish.

Cleaning is limited to the outer surfaces, shades or glass. It is important to ensure that no moisture enters the terminal compartment or reaches any live parts.

As our products are subject to technical modifications, we cannot guarantee, that all information is always up to date. Please contact our technical department with any queries.

ENERGY RATING


This luminaire allows lights sources with energy efficiency class



OPTIONAL FINISHES

GLASS FINISHES





, \$

Talha (TA)