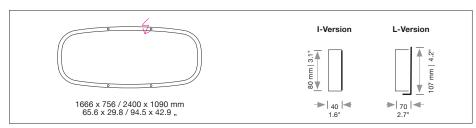
SATTLER

SOFT SQUARE



Housing: Aluminium profile, integrated (I) or L-shaped acrylic cover (L)

Design: SATTLEF



Sizes	Size: L x W x H mm	inches	LED Watt	Lumen 1)	weight kg ²⁾	/ lbs ²⁾	Item No.	LED	Dimming	LED	Finishes	Power Supply cable	Mounting Version
I -Version	1666 x 756 x 80 2400 x 1090 x 80	65.6 x 29.8 x 3.1 94.5 x 42.9 x 3.1	84 118	6.741 9.812	15 / 33 17 / 37		825. 837.	x x.	x x.	x x.	x x.	xxx.	x x
L-Version	1666 x 756 x 107	65.6 x 29.8 x 4.2		7.316	15 / 33		824.	x x.	x x.	X X.	x x.	XXX.	X
L-Ver31011	2400 x 1090 x 107	94.5 x 42.9 x 4.2		10.584	17 / 37		836.	X X.	X X.	X X.	X X.	XXX.	X
LED 24V	LED	Neutral-white Cold-white Warm-white		4000 I 5000 I 3000 I	Κ (Ο _Ι Κ (Ο _Ι	andard) otional) otional)	x x x. x x x. x x x.	69. 62. 63.	x x. x x. x x.	x x. x x. x x.	x x. x x. x x.	x x x. x x x. x x x.	X X X
CRI > 80		Extra warm-wh Extra warm-wh		2700 l 2200 l	٠, ١	otional) otional)	XXX.	61. 22.	XX. XX.	XX. XX.	XX. XX.	XXX.	X X
		Tuneable white		- 6500 H	` '	otional)	XXX.	65.	X X.	X X.	X X.	XXX.	X
		RGB colour co RGB + Neutral-		4000 I		otional) otional)	XXX. XXX.	60. 60.	x x. x x.	00. 69.	x x. x x.	XXX. XXX.	X X
		*(only in combina Combinations up				CASAMBI)							
Dimming		Without Dimme DMX (RGB poss Dimmable 1 - 1 Dimmable 0 - 1 Dimmable DAL Dimmable CAS Bluetooth 4.0 rem	sible) 0 V 0 V 1 (RGB poss AMBI (RGE ote control th	3 possibl rrough ap	(Op (Op (Op (O (O	tandard) otional) otional) otional) otional) otional) otional)	x x x. x x x. x x x. x x x. x x x. x x x.	x x. x x. x x. x x. x x. x x.	01. 31. 41. 51. 61. 81.	00. 00. 00. 00. 00.	x x. x x. x x. x x. x x. x x.	X X X. X X X. X X X. X X X. X X X.	X X X X
		ENOCEAN wire	less push b	outton	(O)	ptional)	XXX.	X X.	91.	00.	X X.	XXX.	Х
Finishes (Standard)	11 (Optional)	22 aluminium polished anthra	27 cite brush-fi aluminiu 37 bronze fine tex	um bla	ocodile ack	33 sand silver fine textured 10 black fine textured							
		40 42 brass bronze patinated patina	44 wood v		XX Custom fin		xxx.	x x.	x x.	x x.		x x x.	х
Power Supply Cable (Standard)	Z 70 Silver (Optional)	Z71 Z72 white grey	Z 73 black										
		Z 74 Z 75 orange red	Z 76 green				xxx.	x x.	x x.	x x.			x





Conforms to UL-STD 1598 Certified to CSA-STD C22.2 No.250.0-08



Protective rating



Light distribution direct / indirect





Luminaires are suitable for mounting on ordinary flammable materials, which have an inflammation point of at least 200° C. / 392° F.

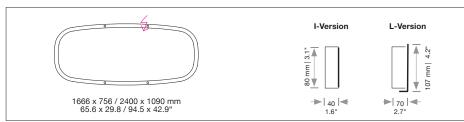
SATTLER

SOFT SQUARE

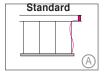


Housing: Aluminium profile, integrated (I) or L-shaped acrylic cover (L)

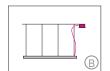
Design: SATTLER



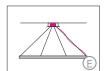
Mounting Version



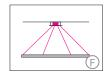
4-point suspension with external power supply unit in suspended ceiling



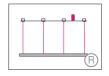
4-point suspension with external power supply unit in separate canopy



suspension through canopy



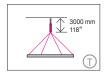
4 current-carrying steel cables. Only 1 strip LED possible. Not in combination with RGB



Suspension with currentcarrying steel cables and cavity wall box. Not in connection with RGB.



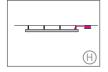
Suspension with pendant canopy



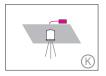
Suspension with pendant canopy and current-carrying steel cables. Not in connection with RGB.



Direct ceiling mounting 50mm / 1.9" with external power supply unit in suspended ceiling



Direct ceiling mounting (white) 50mm / 1.9" with external power supply unit in separate canopy



Suspension point as clamping unit with 4 current-carrying cables and remote technical unit in suspended ceiling.



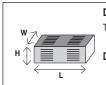
A, B, G, H, R = Distance of external power supply unit to light fixture max. 10m / 394".

S, T, K, E, F = Minimum suspension height half the diameter of light fixture, maximum suspension height two times diameter of light fixture

Including steel cable suspension 5000mm / 197" (Version F / R / S / T 3000mm) and power supply cable 5000mm / 197"



Complete order number

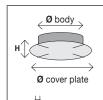


Dimensions of external power supply units (1 LED Stripe)

Size mm / inch L W H For use with Mounting Version

DE 1F 360 x 150 x 85 mm / 14.2 x 5.9 x 3.3"

A, G, R. K



Ø body 90 mm / 3.5 "

` H 366 mm

14.4

Ø cover plate / body **DB 290** Ø 290 / 260 mm / 11.4 x 10.2"
size 1666 x 756 mm

Size mm / inch

ate / body Mounting Version
0 mm / 11.4 x 10.2" B, E, F, H

DB 350 Ø 350 / 320 mm / 13.7 x 12.5" size 2400 x 1090 mm

Dimensions of canopy (1 LED Stripe)

12.5" **B**, **E**, **F**, **H**

S.T

For use with

PB 366 Ø 90 H 366 mm / 13.7 x 12.5"

Canopy finish: white (11) contact factory for other finishes USA/Canada: Canopy mounts to 4" octagonal junction box.

Input voltage for all external power supply units and canopy is 90-277 VAC 47-63 Hz

Optional



LED spot in canopy

4W/20°-40°, 400 Lumen (order separately)

762. 67. 01. 04. 11. (white)



CASAMBI wall-switch

207. 00. 00. 00. 11 (white) 207. 00. 00. 00. 10 (black)

Casambi wall-switch is a wireless user interface that can be configured via the Casambi app. The four target buttons can control a scene or an animation of the user's choice or sim ply one luminaire, one luminaire group or all lights together if so desired. Up to 4 groups may be separately programmed. It comes with a wall mounting plate. The switch can be attached to the plate as it is equipped with magnets.



Ceiling fixation for mounting version A

200. 00. 00. 01 (white)

Ceiling opening for power supply cable. Existing of cavity ceiling box with 80mm round metal cover. Powder coated in white, fine textured. Applicable to mounting version A.



SOFT SQUARE



Conforms to UL-STD 1598 Certified to CSA-STD C22.2 No.250.0-08



Protective rating



Light distribution direct / indirect



Protection class III: only suitable for very low voltage supply (<50V)



Luminaires are suitable for mounting on ordinary flammable materials, which have an inflammation point of at least 200° C. / 392° F.