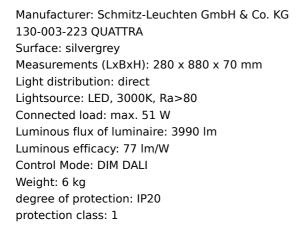
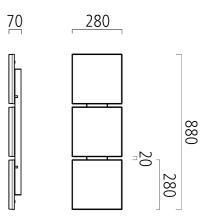


SCHMITZ 🔁



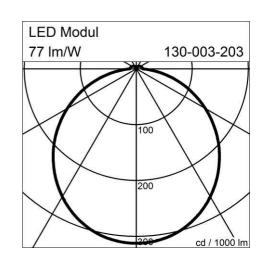






## Lighting Data

Lightsource: LED, 3000K, Ra>80 Luminous flux of luminaire: 3990 Im Luminous efficacy: 77lm/W Connected load: 51 W Measurements (LxBxH): 280 x 880 x 70 mm Energy Efficiency Classifacation (EEC): A++,A+,A





5 year warranty as specified in our terms of warranty at www.schmitz-lighting.com/warranty

All data and information has been prepared with great care. Errors and omissions excepted. Product images are exemplary and may deviate from the original. We reserve the right improve and therefore change products at any time. © Schmitz-Leuchten GmbH & Co. KG Datasheet created/changed at 17.5.2016