
Laser Blade XS

Design iGuzzini

iGuzzini

Last information update: June 2018



Frame 10 cells - Wideflood beam - LED

Product code

Q513

Technical description

Linear miniaturised recessed luminaire with 10 optical elements for LED lamps - fixed optics. Despite the ultracompact size of the product, the patented technology of the optic system guarantees an efficient flow and a high level of controlled glare visual comfort. Main body with die-cast aluminium radiant surface, version with perimeter surface frame. Metallised, thermoplastic, high definition Opti Beam reflectors, integrated in a set-back position in the anti-glare screen. Supplied with DALI power supply unit connected to the luminaire.

Installation

Recessed with steel wire springs for false ceilings from 1 to 25 mm thick - preparation hole 24 x 186.



Dimension (mm)

190x28x50

Colour

White (01) | White/Brass (41) | Black/Black (43) | Black/White (47) | Grey/Black (74) | (E7)

Weight (Kg)

0.55

Mounting

wall recessed|ceiling recessed

Wiring

On the power supply unit with terminal board included.

Notes





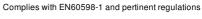








pending



Product configuration: Q513

Product characteristics

Total lighting output [Lm]: 1204 Total power [W]: 22.8 Luminous efficacy [Lm/W]: 52.8 Life Time: > 50,000h - L80 - B10 (Ta 25°C)

Total luminous flux at or above an angle of 90° [Lm]: 0

Emergency luminous flux [Lm]: /

Voltage [V]: 230

Number of optical assemblies: 1

Optical assembly Characteristics Type 1

Light Output Ratio (L.O.R.) [%]: 83 Lamp code: LED ZVEI Code: LED Nominal power [W]: 19

Nominal luminous [Lm]: 1450 Lamp maximum intensity [cd]: /

Beam angle [°]: 58°

Number of lamps for optical assembly: 1

Socket: /

Ballast losses [W]: 3.8 Colour temperature [K]: 2700

CRI: 90

Wavelength [Nm]: / MacAdam Step: 3

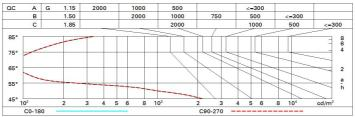
Polar

lmax=1534 cd	CIE	Lux			
90° 180° 90°		h	d	Em	Emax
	UGR 15.6-15.6 DIN A.61	1	1.1	1219	1521
$K \times X \rightarrow$	UTE 0.83A+0.00T F"1=996	2	2.2	305	380
1500	F"1+F"2=1000 F"1+F"2+F"3=1000	3	3.3	135	169
0° α=58°	LG3 L<500 cd/m ² at 65°	4	4.4	76	95

Utilisation factors

R	77	75	73	71	55	53	33	00	DRR
K0.8	75	71	68	66	70	68	68	65	78
1.0	78	75	72	70	74	72	71	69	83
1.5	82	79	77	76	78	77	76	73	89
2.0	85	83	81	80	82	80	79	77	93
2.5	86	85	84	83	84	83	82	79	96
3.0	87	86	85	85	85	84	83	81	98
4.0	88	87	87	86	86	86	84	82	99
5.0	89	88	88	88	87	86	85	83	100

Luminance curve limit



UGR diagram

Rifled	ct.:											
ceil/cav walls work pl. Room dim		0.70	0.70	0.50	0.50	0.30	0.70	0.70	0.50	0.50	0.30	
		0.50 0.20	0.30	0.50 0.20	0.30	0.30	0.50 0.20	0.30	0.50	0.30	0.30 0.20	
												viewed
		X	У	crosswise					endwise			
2H	2H	16.1	16.6	16.4	16.8	17.1	16.1	16.6	16.4	16.8	17.1	
	ЗН	16.0	16.4	16.3	16.7	17.0	16.0	16.4	16.3	16.7	17.0	
	4H	15.9	16.3	16.3	16.6	16.9	15.9	16.3	16.3	16.6	16.9	
	6H	15.9	16.2	16.2	16.5	16.9	15.9	16.2	16.2	16.5	16.9	
	HS	15.8	16.2	16.2	16.5	16.8	15.8	16.2	16.2	16.5	16.8	
	12H	15.8	16.1	16.2	16.5	16.8	15.8	16.1	16.2	16.5	16.8	
4H	2H	15.9	16.3	16.3	16.6	16.9	15.9	16.3	16.3	16.6	16.9	
	ЗН	15.8	16.1	16.2	16.5	16.8	15.8	16.1	16.2	16.5	16.8	
	4H	15.7	16.0	16.1	16.4	16.7	15.7	16.0	16.1	16.4	16.7	
	бН	15.6	15.9	16.0	16.3	16.7	15.6	15.9	16.0	16.3	16.7	
	HS	15.6	15.8	16.0	16.2	16.6	15.6	15.8	16.0	16.2	16.6	
	12H	15.5	15.7	16.0	16.2	16.6	15.5	15.7	16.0	16.1	16.6	
вн	4H	15.6	15.8	16.0	16.2	16.6	15.6	15.8	16.0	16.2	16.6	
	6H	15.5	15.7	15.9	16.1	16.6	15.5	15.7	15.9	16.1	16.6	
	HS	15.4	15.6	15.9	16.0	16.5	15.4	15.6	15.9	16.0	16.5	
	12H	15.3	15.5	15.8	16.0	16.5	15.3	15.5	15.8	16.0	16.5	
12H	4H	15.5	15.7	16.0	16.1	16.6	15.5	15.7	16.0	16.2	16.6	
	6H	15.4	15.6	15.9	16.0	16.5	15.4	15.6	15.9	16.0	16.5	
	HS	15.3	15.5	15.8	16.0	16.5	15.3	15.5	15.8	16.0	16.5	
Varia	tions wi	th the ob	serverp	osition	at spacin	ıg:						
S =	1.0H	6.5 / -24.9					6.5 / -24.9					
	1.5H	9.4 / -25.6					9.4 / -25.6					