Last information update: May 2018



medium body - warm white - white flood optic

Product code

P640

Technical description

Adjustable spotlight with adapter for installation on electrified track for a linear PCB LED lamp with a Warm White (3000K) tone. Product complete with super pure anodized aluminium reflector to guarantee wide flood light distribution. DALI ballast integrated in the body. Die-cast aluminium optical assembly. Rotates 360° about the vertical axis and tilts 90° relative to the horizontal plane. Passive heat dissipation. Option of installing a range of outdoor accessories including an anti-glare and an asymmetric screen.

Installation

On an electrified track or base

Dimension (mm)

170x126

Colour

Black (04) | Black/White (47)

Weight (Kg)

1.35

Mounting

three circuit track|ceiling surface

Wiring

Product complete with electronic components

Complies with EN60598-1 and pertinent regulations



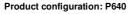


for optical assembly









Product characteristics

Total lighting output [Lm]: 2699.7 Total power [W]: 38.6 Luminous efficacy [Lm/W]: 69.9

Life Time: 50,000h - L80 - B10 (Ta 25°C)

Total luminous flux at or above an angle of 90° [Lm]: 0

Emergency luminous flux [Lm]: /

Voltage [V]:

Number of optical assemblies: 1

Optical assembly Characteristics Type 1

Light Output Ratio (L.O.R.) [%]: 90 Lamp code: LED

ZVEI Code: LED Nominal power [W]: 33 Nominal luminous [Lm]: 3000 Lamp maximum intensity [cd]: / Beam angle [°]: 80° / 106°

Number of lamps for optical assembly: 1

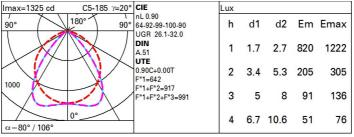
Socket: /

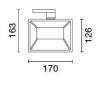
Ballast losses [W]: 5.6 Colour temperature [K]: 3000

CRI: 80

Wavelength [Nm]: / MacAdam Step: 2

Polar






Utilisation factors

R	77	75	73	71	55	53	33	00	DRR
K0.8	66	58	53	49	57	52	52	47	52
1.0	72	65	60	56	63	59	58	53	59
1.5	80	75	70	67	73	69	68	64	71
2.0	85	80	77	74	79	76	75	71	78
2.5	87	84	81	78	82	80	79	75	83
3.0	89	86	84	82	85	82	81	78	86
4.0	91	89	87	85	87	86	84	81	90
5.0	92	91	89	87	89	87	86	82	92

Luminance curve limit



UGR diagram

Rifle	ct.:												
ceil/cav walls work pl. Room dim		0.70	0.70	0.50	0.50	0.30	0.70	0.70	0.50	0.50	0.30		
		0.50 0.20	0.30	0.50 0.20	0.30	0.30	0.50 0.20	0.30	0.50	0.30	0.30		
												5000000	viewed
		x	У	crosswise						endwise			
2H	2H	25.5	26.4	25.8	26.7	26.9	30.8	31.7	31.1	31.9	32.2		
	ЗН	25.5	26.2	25.8	26.5	26.8	30.8	31.6	31.1	31.9	32.2		
	4H	25.4	26.1	25.8	26.4	26.8	30.8	31.5	31.1	31.8	32.1		
	бН	25.4	26.0	25.7	26.4	26.7	30.7	31.4	31.0	31.7	32.0		
	H8	25.3	26.0	25.7	26.3	26.7	30.6	31.3	31.0	31.6	32.0		
	12H	25.3	25.9	25.7	26.3	26.6	30.6	31.2	31.0	31.6	31.9		
4H	2H	26.2	27.0	26.6	27.3	27.6	31.9	32.6	32.3	32.9	33.2		
	ЗН	26.2	26.8	26.6	27.1	27.5	32.1	32.7	32.5	33.1	33.4		
	4H	26.1	26.7	26.5	27.1	27.4	32.1	32.7	32.5	33.0	33.4		
	бН	26.1	26.6	26.5	27.0	27.4	32.1	32.5	32.5	32.9	33.4		
	HS	26.1	26.5	26.5	26.9	27.4	32.0	32.5	32.5	32.9	33.3		
	12H	26.0	26.4	26.5	26.8	27.3	32.0	32.4	32.4	32.8	33.3		
8Н	4H	26.3	26.8	26.8	27.2	27.6	32.2	32.6	32.6	33.0	33.5		
	6H	26.3	26.6	26.8	27.1	27.6	32.2	32.5	32.7	33.0	33.5		
	8H	26.2	26.6	26.7	27.0	27.5	32.2	32.5	32.6	32.9	33.4		
	12H	26.2	26.5	26.7	27.0	27.5	32.1	32.4	32.6	32.9	33.4		
12H	4H	26.3	26.7	26.8	27.1	27.6	32.1	32.5	32.6	33.0	33.4		
	бН	26.3	26.6	26.8	27.1	27.6	32.2	32.5	32.6	32.9	33.4		
	H8	26.3	26.5	26.8	27.0	27.5	32.1	32.4	32.6	32.9	33.4		
Varia	ations wi	th the ob	server p	osition	at spacin	ıg:							
S =	1.0H	1.7 / -3.2					0.4 / -0.4						
	1.5H	2.7 / -5.4					0.6 / -1.2						
	2.0H	3.9 / -6.7					1.5 / -1.8						