Design iGuzzini

iGuzzini

Last information update: May 2018



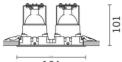
multiple adjustable recessed WW

Product code

P431

Technical description

Two-compartment multiple adjustable luminaire designed for housing 2700K Warm White COB LED light sources with high colour rendering and OPTIBEAM reflector made of thermoplastic material. Rim made of white-coated die-cast aluminium incorporating a black-coated thermoplastic component for guaranteeing maximum visual comfort and preventing stray light dispersion. Medium optic. Adjustable internally around the horizontal axis by 35° and around the vertical axis by 358°. The optical compartments can be adjusted individually. Passive cooling system, by means of a black-coated heat sink made of extruded aluminium. The power supply unit is available with a separate code.



164



Installation

Recessed installation in false ceilings with 1 mm to 20 mm thickness with steel springs.

Dimension (mm)

164x85x101

Colour

White (01)

Mounting

ceiling surface

Wiring

Constant-current ballasts available with separate code: ON-OFF / 1-10 V dimmable / phase-cut dimmer / the recessed luminaire is supplied with the cable and connector to be connected to the connector provided on the driver.

Complies with EN60598-1 and pertinent regulations















Product configuration: P431

Product characteristics

Total lighting output [Lm]: 897

Total power [W]: 20

Luminous efficacy [Lm/W]: 44.9

Life Time: > 50,000h - L80 - B10 (Ta 25°C)

Total luminous flux at or above an angle of 90° [Lm]: 0

Emergency luminous flux [Lm]: /

Voltage [V]: -

Number of optical assemblies: 2

Optical assembly Characteristics Type 1

Light Output Ratio (L.O.R.) [%]: 39

Lamp code: LED ZVEI Code: LED Nominal power [W]: 10 Nominal luminous [Lm]: 1150

Lamp maximum intensity [cd]: /

Beam angle [°]: 22°

Number of lamps for optical assembly: 1

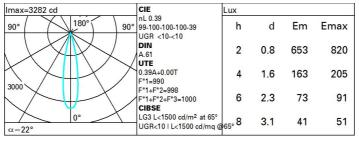
Socket: /

Ballast losses [W]: 0 Colour temperature [K]: 2700

CRI: 90

Wavelength [Nm]: / MacAdam Step: 2

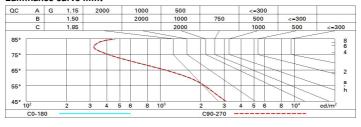
Polar



Utilisation factors

R	77	75	73	71	55	53	33	00	DRR
K0.8	35	33	32	31	33	32	32	30	78
1.0	37	35	34	33	35	34	33	32	82
1.5	38	37	36	35	37	36	36	34	88
2.0	40	39	38	37	38	38	37	36	93
2.5	40	40	39	39	39	39	38	37	95
3.0	41	40	40	40	40	39	39	38	97
4.0	41	41	41	41	40	40	40	39	99
5.0	42	41	41	41	41	41	40	39	100

Luminance curve limit



UGR diagram

Rifled	ct.:											
ceil/cav walls work pl. Room dim		0.70	0.70	0.50	0.50	0.30	0.70	0.70	0.50	0.50	0.30	
		0.50	0.30	0.50 0.20	0.30	0.30 0.20	0.50 0.20	0.30	0.50	0.30	0.30 0.20	
												5000000
		x	У	crosswise					endwise			
2H	2H	2.2	4.3	2.6	4.6	5.0	2.2	4.3	2.6	4.6	5.0	
	ЗН	2.5	3.9	2.8	4.2	4.6	2.4	3.9	2.8	4.2	4.5	
	4H	2.5	3.6	2.8	3.9	4.2	2.5	3.6	2.8	3.9	4.2	
	бН	2.5	3.2	2.9	3.6	3.9	2.5	3.2	2.8	3.5	3.9	
	HS	2.5	3.2	2.8	3.6	3.9	2.4	3.2	2.8	3.5	3.9	
	12H	2.4	3.2	2.8	3.6	4.0	2.3	3.2	2.7	3.5	3.9	
4H	2H	2.5	3.6	2.8	3.9	4.2	2.5	3.6	2.8	3.9	4.2	
	ЗН	2.7	3.5	3.1	3.9	4.3	2.7	3.5	3.1	3.9	4.2	
	4H	2.6	3.6	3.1	4.0	4.4	2.6	3.6	3.1	4.0	4.4	
	6H	2.3	4.0	2.8	4.5	4.9	2.3	4.0	2.8	4.4	4.9	
	8H	2.2	4.1	2.7	4.6	5.1	2.2	4.1	2.7	4.6	5.1	
	12H	2.1	4.1	2.6	4.6	5.1	2.1	4.0	2.6	4.5	5.0	
вн	4H	2.2	4.1	2.7	4.6	5.1	2.2	4.1	2.7	4.6	5.1	
	6H	2.2	3.9	2.7	4.4	4.9	2.2	3.9	2.7	4.4	4.9	
	8H	2.2	3.7	2.7	4.1	4.7	2.2	3.7	2.7	4.1	4.7	
	12H	2.4	3.4	2.9	3.9	4.4	2.3	3.3	2.8	3.8	4.4	
12H	4H	2.1	4.0	2.6	4.5	5.0	2.1	4.1	2.6	4.6	5.1	
	бН	2.2	3.6	2.7	4.1	4.6	2.2	3.7	2.8	4.2	4.7	
	HS	2.3	3.3	2.8	3.8	4.4	2.4	3.4	2.9	3.9	4.4	
Varia	tions wi	th the ol	bserverp	osition	at spacir	ng:						
S =	1.0H	0.8 / -1.0					0.8 / -1.0					
	1.5H	1.8 / -2.6					1.8 / -2.6					
	2.0H	3.2 / -4.5					3.2 / -4.5					