iPlan Easy

Design iGuzzini

Last information update: May 2018



625X625 mm - neutral white LED - DALI control gear - controlled luminance optic UGR<19

Product code

P180

Technical description

Recessed direct emission luminaire designed to use Neutral White 4,000K high colour rendering LEDs and be installed in modular false ceilings with a 625 x 625 mm step. The optical assembly consists of a white extruded frame, a satin methacrylate diffuser screen for controlled luminance L<3000 cd/m2 for α≥65° emission, ideal for environments with video terminals and a sheet metal rear closing base. The LEDs are arranged inside the perimeter and the DALI driver is housed in the upper part of the product.


Installation

Recessed in modular false ceilings with a 625x625 mm step

iGuzzini

Dimension (mm)

625x625x14



Colour

White (01)

Weight (Kg)

7.2

Mounting

ceiling recessed|wall surface|ceiling surface

Wiring

product complete with DALI components

Complies with EN60598-1 and pertinent regulations



















Product configuration: P180

Product characteristics

Total lighting output [Lm]: 3403.5 Total power [W]: 38 Luminous efficacy [Lm/W]: 89.6

Life Time: 50,000h - L70 - B10 (Ta 25°C)

Total luminous flux at or above an angle of 90° [Lm]: 0 Emergency luminous flux [Lm]: /

Voltage [V]:

Number of optical assemblies: 1

Optical assembly Characteristics Type 1

Light Output Ratio (L.O.R.) [%]: 74 Lamp code: LED

ZVEI Code: LED Nominal power [W]: 32 Nominal luminous [Lm]: 4600 Lamp maximum intensity [cd]: / Beam angle [°]: /

Number of lamps for optical assembly: 1

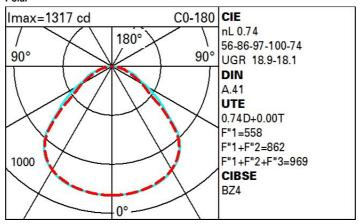
Socket: /

Ballast losses [W]: 6 Colour temperature [K]: 4000

CRI: 80

Wavelength [Nm]: / MacAdam Step: 3

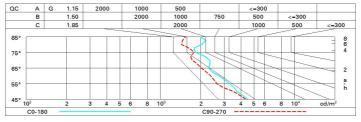
Polar



Utilisation factors

R	77	75	73	71	55	53	33	00	DRR
K0.8	51	44	39	35	43	39	38	34	45
1.0	56	50	45	41	49	44	44	39	53
1.5	64	58	54	51	57	53	53	48	65
2.0	68	64	60	57	62	59	58	54	73
2.5	70	67	64	61	65	63	62	58	78
3.0	72	69	66	64	67	65	64	61	82
4.0	74	71	69	67	70	68	67	64	86
5.0	75	73	71	70	71	70	69	65	88

Luminance curve limit



UGR diagram

D:41-													
Riflect.: ceil/cav walls work pl. Room dim x y		0.70	0.70	0.50	0.50	0.30	0.70	0.70	0.50	0.50	0.30		
		0.50	0.30 0.20	0.50 0.50 0.20 viewed	0.30	0.30 0.20	0.70 0.50 0.20	0.70 0.30 0.20	0.50 0.50 0.20 viewed	0.30	0.30		
												0.20	
		crosswise										endwise	
		X	У	CIOSSWISE						endwise			
2H	2H	16.2	17.3	16.5	17.5	17.8	16.0	17.1	16.3	17.3	17.0		
	ЗН	17.1	18.0	17.4	18.3	18.6	16.3	17.3	16.6	17.6	17.9		
	4H	17.5	18.4	17.8	18.7	19.0	16.4	17.3	16.7	17.6	17.9		
	6H	17.9	18.7	18.2	19.0	19.4	16.4	17.2	16.7	17.5	17.9		
	HS	18.1	18.9	18.4	19.2	19.6	16.4	17.2	16.7	17.5	17.9		
	12H	18.2	19.0	18.6	19.3	19.7	16.3	17.1	16.7	17.5	17.8		
4H	2H	16.5	17.5	16.9	17.8	18.1	17.1	18.0	17.5	18.3	18.6		
	ЗН	17.6	18.4	18.0	18.7	19.1	17.6	18.4	18.0	18.8	19.1		
	4H	18.1	18.8	18.5	19.1	19.5	17.9	18.5	18.3	18.9	19.3		
	бН	18.6	19.2	19.1	19.6	20.1	18.0	18.6	18.5	19.0	19.5		
	H8	18.9	19.4	19.3	19.9	20.3	18.1	18.6	18.5	19.0	19.5		
	12H	19.1	19.6	19.5	20.0	20.5	18.1	18.6	18.5	19.0	19.5		
8H	4H	18.3	18.8	18.7	19.3	19.7	18.5	19.1	18.9	19.5	19.9		
	бН	19.0	19.4	19.4	19.9	20.4	18.9	19.3	19.3	19.8	20.2		
	нв	19.3	19.7	19.8	20.1	20.6	19.0	19.4	19.5	19.9	20.4		
	12H	19.5	19.9	20.0	20.4	20.9	19.1	19.5	19.6	20.0	20.5		
12H	4H	18.3	18.8	18.8	19.2	19.7	18.6	19.1	19.1	19.6	20.0		
	бН	19.0	19.4	19.5	19.9	20.4	19.0	19.4	19.5	19.9	20.		
	HS	19.4	19.7	19.9	20.2	20.7	19.3	19.6	19.8	20.1	20.6		
Varia	tions wi	th the ob	serverp	osition	at spacin	g:	1000						
S =	1.0H	0.3 / -0.3					0.3 / -0.3						
	1.5H	0.5 / -0.8					0.6 / -0.7						
	2.0H		1	.1 / -1.	0			1	.1 / -1.	1			