Design iGuzzini

iGuzzini

Last information update: May 2018

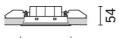


Product code

MQ60

# Technical description

Miniaturized recessed rectangular luminaire with LEDs. Main body with die-cast aluminium radiant surface, version with perimeter surface frame. Optical system designed for diffused lighting distribution. Flux enhancer - superpure aluminium reflector - microprism screen in transparent PMMA with optimised geometry texture; a special film in acrylic material, combined with the screen, allow for a comfortable level of lighting diffusion. Black polycarbonate internal perimeter frame. Supplied with DALI dimmable control gear connected to the luminaire. Warm white LED.



# Installation



141x37

recessed with steel springs for false ceilings from 1 to 25 mm; can be installed on cealings and walls (vertical + horizontal) preparation slot 37 x 141

Recessed frame - LED - Warm white - Incorporated DALI dimmable power supply - Diffused lighting

## Dimension (mm)

148x44x54

Black/Black (43) | Black/White (47) | Grey/Black (74)

## Weight (Kg)

0.35

### Mounting

wall recessed|ceiling recessed

## Wiring

on power box: screw connections

### Notes

dimming function with pushbutton (TOUCH DIM/PUSH): for this option consult the instructions included in the package

Complies with EN60598-1 and pertinent regulations









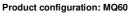












## Product characteristics

Total lighting output [Lm]: 524.6

Total power [W]: 13

Luminous efficacy [Lm/W]: 40.4

Life Time: 50,000h - L90 - B10 (Ta 25°C)

Total luminous flux at or above an angle of 90° [Lm]: 0

Emergency luminous flux [Lm]: /

Voltage [V]:

Number of optical assemblies: 1

## Optical assembly Characteristics Type 1

Light Output Ratio (L.O.R.) [%]: 57

Lamp code: LED ZVEI Code: LED Nominal power [W]: 10 Nominal luminous [Lm]: 920 Lamp maximum intensity [cd]: /

Beam angle [°]: /

Number of lamps for optical assembly: 1

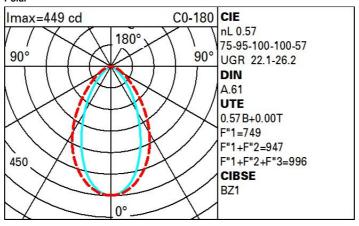
Socket: /

Ballast losses [W]: 3 Colour temperature [K]: 3000

CRI: 90

Wavelength [Nm]: / MacAdam Step: 3


## Polar



## Utilisation factors

R	77	75	73	71	55	53	33	00	DRR
K0.8	45	41	38	35	40	37	37	34	60
1.0	48	44	41	39	43	41	41	38	66
1.5	53	50	47	45	49	47	46	44	76
2.0	55	53	51	49	52	50	50	47	83
2.5	57	55	53	52	54	52	52	50	87
3.0	58	56	55	54	55	54	53	51	90
4.0	59	58	57	56	57	56	55	53	93
5.0	59	58	58	57	57	57	56	54	94

## Luminance curve limit



## UGR diagram

80880																						
Riflect.:																						
ceil/cav walls work pl. Room dim		0.70 0.50 0.20	0.70 0.30 0.20	0.50 0.50 0.20	0.50 0.30 0.20	0.30 0.30 0.20	0.70 0.50 0.20	0.70 0.30 0.20	0.50 0.50 0.20	0.50 0.30 0.20	0.30 0.30 0.20											
												viewed						viewed				
												X	У	crosswise						endwise		
		2H	2H	21.8	22.7	22.1	22.9	23.2	25.3	26.2	25.6	26.4	26.									
ЗН	21.9		22.6	22.2	22.9	23.2	25.4	26.1	25.7	26.4	26.											
4H	21.8		22.5	22.1	22.8	23.1	25.4	26.1	25.7	26.4	26.											
бН	21.7		22.3	22.1	22.7	23.0	25.3	25.9	25.6	26.2	26.6											
нв	21.7		22.3	22.0	22.6	23.0	25.2	25.9	25.6	26.2	26.5											
12H	21.6		22.2	22.0	22.6	22.9	25.2	25.8	25.6	26.1	26.5											
4H	2H	22.2	22.9	22.6	23.2	23.5	26.2	26.9	26.5	27.2	27.5											
	ЗН	22.3	22.9	22.7	23.2	23.6	26.4	27.0	26.7	27.3	27.											
	4H	22.2	22.7	22.6	23.1	23.5	26.3	26.9	26.8	27.2	27.0											
	бН	22.1	22.6	22.6	23.0	23.4	26.3	26.7	26.7	27.1	27.0											
	HS	22.1	22.5	22.5	22.9	23.4	26.2	26.7	26.7	27.1	27.5											
	12H	22.1	22.4	22.5	22.9	23.3	26.2	26.6	26.7	27.0	27.5											
8H	4H	22.2	22.6	22.7	23.1	23.5	26.5	26.9	26.9	27.3	27.8											
	бН	22.1	22.5	22.6	22.9	23.4	26.4	26.8	26.9	27.2	27.											
	нв	22.1	22.4	22.6	22.9	23.4	26.4	26.7	26.9	27.1	27.0											
	12H	22.0	22.3	22.5	22.8	23.3	26.3	26.6	26.8	27.1	27.0											
12H	4H	22.2	22.6	22.6	23.0	23.5	26.5	26.8	26.9	27.3	27.											
	бН	22.1	22.4	22.6	22.9	23.4	26.4	26.7	26.9	27.2	27.											
	HS	22.1	22.3	22.6	22.8	23.3	26.4	26.6	26.9	27.1	27.0											
Varia	tions wi	th the ob	serverp	osition	at spacin	g:																
S =	1.0H	1.4 / -2.0					0.4 / -0.7															
	1.5H	2.2 / -4.2					1.5 / -1.6															
	2.0H	3.5 / -6.6					2.8 / -2.3															