Design iGuzzini

iGuzzini

Last information update: May 2018



15 - cell Recessed luminaire - LED - Warm white Flood optic

Product code

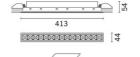
MK57

Technical description

rectangular miniaturised recessed luminaire with 15 optical elements with LED lamps - fixed optics - flood beam angle. Main body with die-cast aluminium radiant surface, version with perimeter surface frame. Metallised thermoplastic high definition optics, integrated in a rear position in the black anti-glare screen; the structure of the optical system prevents a pinpoint effect, allowing precise, circular light distribution and emission with controlled glare . Supplied with DALI dimmable electronic control gear connected to the luminaire. Warm white LED.

Installation

recessed with steel wire springs for false ceilings from 1 to 25 mm thick - preparation hole 37 x 406



Dimension (mm)

413x44x54

Colour

White (01) | Black/Black (43) | Black/White (47) | Grey/Black (74)

Weight (Kg)

0.86

Mounting

wall recessed|ceiling recessed

Wiring

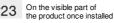
on control gear box with quick-coupling connections

Complies with EN60598-1 and pertinent regulations





















Product configuration: MK57

Product characteristics

Total lighting output [Lm]: 2289

Total power [W]: 35

Luminous efficacy [Lm/W]: 65.4 Life Time: 50,000h - L90 - B10 (Ta 25°C)

Total luminous flux at or above an angle of 90° [Lm]: 0

Emergency luminous flux [Lm]: /

Voltage [V]: -

Number of optical assemblies: 1

Optical assembly Characteristics Type 1

Light Output Ratio (L.O.R.) [%]: 83

Lamp code: LED ZVEI Code: LED

Nominal power [W]: 31 Nominal luminous [Lm]: 2760

Lamp maximum intensity [cd]: /

Beam angle [°]: 48°

Number of lamps for optical assembly: 1

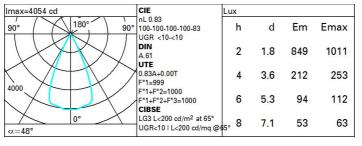
Socket:

Ballast losses [W]: 4 Colour temperature [K]: 3000

CRI: 90

Wavelength [Nm]: / MacAdam Step: 3

Polar



Utilisation factors

R	77	75	73	71	55	53	33	00	DRR
K0.8	75	71	68	66	70	68	68	65	78
1.0	78	75	72	70	74	72	71	69	83
1.5	82	79	77	76	79	77	76	74	89
2.0	85	83	81	80	82	80	79	77	93
2.5	86	85	84	83	84	83	82	79	96
3.0	87	86	85	85	85	84	83	81	98
4.0	88	87	87	86	86	86	84	82	99
5.0	89	88	88	88	87	86	85	83	100

Corre	ected UC	R value	s (at 276	0 Im bar	e lamp li	um ino us	flux)				
Rifle	ct.:										
ceil/cav walls work pl. Room dim x y		0.70	0.70	0.50	0.50	0.30	0.70	0.70	0.50	0.50	0.30
		0.50 0.20	0.30	0.50 0.20	0.30	0.30	0.50 0.20	0.30	0.50	0.30	0.30
			(crosswis	e						
		2H	2H	1.4	1.9	1.7	2.1	2.4	1.4	1.9	1.7
	ЗН	1.3	1.7	1.6	2.0	2.3	1.3	1.7	1.6	2.0	2.3
	4H	1.2	1.7	1.6	1.9	2.2	1.2	1.7	1.6	1.9	2.2
	бН	1.2	1.5	1.5	1.9	2.2	1.2	1.5	1.5	1.9	2.2
	HS	1.1	1.5	1.5	1.8	2.2	1.1	1.5	1.5	1.8	2.
	12H	1.1	1.4	1.5	1.8	2.1	1.1	1.4	1.5	1.8	2.
4H	2H	1.2	1.7	1.6	1.9	2.2	1.2	1.7	1.6	1.9	2.2
	ЗН	1.1	1.4	1.5	1.8	2.1	1.1	1.4	1.5	1.8	2.
	4H	1.0	1.3	1.4	1.7	2.1	1.0	1.3	1.4	1.7	2.
	6H	0.9	1.2	1.3	1.6	2.0	0.9	1.2	1.3	1.6	2.0
	HS	0.9	1.1	1.3	1.5	2.0	0.9	1.1	1.3	1.5	2.0
	12H	8.0	1.0	1.3	1.5	1.9	8.0	1.0	1.3	1.5	1.9
8H	4H	0.9	1.1	1.3	1.5	2.0	0.9	1.1	1.3	1.5	2.0
	6H	8.0	1.0	1.2	1.4	1.9	8.0	1.0	1.2	1.4	1.9
	HS	0.7	0.9	1.2	1.4	1.9	0.7	0.9	1.2	1.4	1.9
	12H	0.7	8.0	1.2	1.3	1.8	0.7	8.0	1.2	1.3	1.8
12H	4H	8.0	1.0	1.3	1.5	1.9	8.0	1.0	1.3	1.5	1.9
	бН	0.7	0.9	1.2	1.4	1.9	0.7	0.9	1.2	1.4	1.9
	HS	0.7	8.0	1.2	1.3	1.8	0.7	8.0	1.2	1.3	1.8
Varia	ations wi	th the ol	bserverp	noitieo	at spacir	ng:					
S =	1.0H		6	9 / -18	0.0	6.9 / -18.0					
	1.5H	9.7 / -18.3					9.7 / -18.3				
	2.0H	11.7 / -18.4					11.7 / -18.4				