# 51/10

**Product Sheet** 

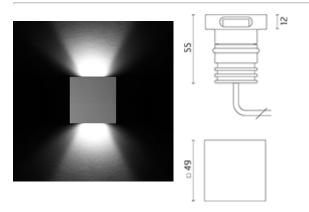


ARES s.r.l - Socio Unico v.le dell'Artigianato n.24 - 20881 Bernareggio - MB (Italy) www.aresill.net - flos.outdoor@flos.com

### Rho

Round luminaire for installation on wall, ceiling or ground - recessed. Configuration: turned aluminium body (EN AW-6060 alloy) with 15 micron anodizing for high resistance to corrosion. AlSI 316L or aluminium cap, open frame and cover (see the catalogue pages for reference). Diffuser: polycarbonate or methacrylate transparent or sandblasted (see the catalogue pages for reference). Double layer coating for high resistance to corrosion: the aluminium components are painted with a double coat using powders which are compliant with QUALICOAT standards: a first layer of epoxy powder (with excellent chemical and mechanical resistance) and a second finishing layer of polyester powder (resistant to UV rays and atmospheric agents). The entire painting process of the aluminium fitting starts from components which have been sandblasted in advance to make the surface more porous and increase the adherence of the paint. Ares effects alkaline and acid washing to clean the surfaces completely, then rinses with demineralised water to remove any residue particles, subsequently a chemical conversion treatment is done to protect against rusting. Protection rating: IP67 In compliance with EN 60598-1 standards Class of insulation: III Installation: the luminaire is equipped with a piece of cable for an easy-to-make connection. In-ground version: the cable is integrated with an H20 STOP device. Rho is equipped with a dc/dc highly efficient resin-coated converter that removes electromagnetic interference and is protected against polarity reversal and sudden voltage peak. Outdoor use requires suitable flexible cables. Installation in solid surfaces requires a dedicated box for installation to be purchased separately, installation in panels is only possible with the version with springs. It is important to provide for the in-ground version a >200mm gravel layer or a drain system (for concrete surfaces) to ensure good drainage and to avoid water stagnation. Parallel wiring We recommend the use of a connection system with a protection degree greater than or equal to the protection degree of the luminaire.

### Rho Power LED / Square Aluminium Frame



### **Product Code Details**

517103

Light Source




WARM WHITE 3000K POWER LED 1,6W/12÷24Vdc Total power 2,3W LED Im 149 ÷ OUTPUT Im 34 CRI >80

Remote electronic power supply to be ordered



## IP67 ♥ Φ C €

### Available Colors for this Version



### Warnings

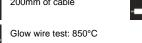
#### Wall Recessed



Protection against impact. IK 06 - 1,00 joule (version with frame) IK 08 - 5,00 joule (version with cover)



Pre-wired with approx 200mm of cable





Recessed wall fitting



Remote device required

### Light Flux, Placement







Code: 169 Box for installation Ø 105 H 78 mm For in-ground installation or concrete wall



Code: 150 Supported n. of lamps: 1 Power supply dual function Vout 24Vdc: 8W/100÷240V lout 350mA: 6X1W/100÷240V IP20 CLASS II SELV EQ.



Code: 106 Supported n. of lamps: 1 Power supply dual function Vout 24Vdc: 8W/100÷240V lout 350mA: 6X1W/100÷240V - IP65 CLASS II SELV EQ.



Code: 87 Supported n. of lamps: 4 Power supply 10W/110÷240V - 24Vdc IP20 CLASS II SELV.



Code: 175 Supported n. of lamps: 4 Power supply 10W/110÷240V - 24Vdc IP67 CLASS II SELV.



Code: 147 Supported n. of lamps: 5 Power supply 20W/220÷240V - 24Vdc IP67 CLASS II SELV.



Code: 155 Supported n. of lamps: 14 Power supply 50W/120÷240V - 24Vdc IP67 CLASS II SELV.



Code: 110 Supported n. of lamps: 29 Power supply 70W/220÷240V - 24Vdc IP67 CLASS II SELV EQ.