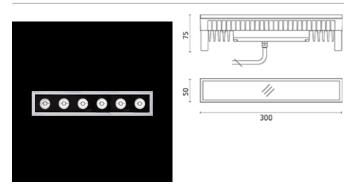
524113

Product Sheet

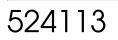
K12

Square luminaire for installation in wall and ground - recessed. Configuration: die-cast aluminium structure, EN AB-47100 alloy (low copper content). Glass diffuser fixed to the aluminium body through a robotic gluing system. Double layer coating for high resistance to corrosion: the aluminium components are painted with a double coat using powders which are compliant with QUALICOAT standards: a first layer of epoxy powder (with excellent chemical and mechanical resistance) and a second finishing layer of polyester powder (resistant to UV rays and atmospheric agents). The entire painting process of the aluminium fitting starts from components which have been sandblasted in advance to make the surface more porous and increase the adherence of the paint. Ares effects alkaline and acid washing to clean the surfaces completely, then rines with demineralised water to remove any residue particles, subsequently a chemical conversion treatment is done to protect against rusting. Protection rating: IP67 In compliance with EN 60598-1 standards Class of insulation: III Installation: the luminaire is equipped with 300mm of cable for a quick connection. K12 Power LED is equipped with a dc/dc highly efficient converter that removes electromagnetic interference and allows parallel wiring. The whole range is protected against polarity reversal and sudden voltage peak. Outdoor use requires suitable flexible cables. Installation requires a dedicated box to be ordered separately. It is important to provide a >200mm gravel layer or a drain system (for concrete surface) to ensure good drainage and to avoid water stagnation. We recommend the use of a connection system with a protection degree greater than or equal to the protection degree of the luminaire.

K12In Power LED / Narrow beam 10°



Product Code Details



Light Source



WARM WHITE 3000K POWER LEDs 9,3W/24Vdc Total power 11,8W LED Im 1027 ÷ OUTPUT Im 916 CRI>80 Remote electronic power supply to be ordered

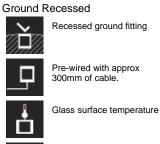




ARES s.r.l - Socio Unico v.le dell'Artigianato n.24 - 20881 Bernareggio - MB (Italy) www.aresill.net - flos.outdoor@flos.com

IP67 \\$ \$ € €

Warnings





Do not install in hollow areas

Remote device required

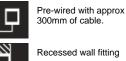
Installation requires a 30 cm water drainage layer (gravel)

Static load: 1500Kg walk over



Protection against impact. IK 10 - 20,00 joule

Wall Recessed





Protection against impact. IK 10 - 20,00 joule

Remote device required

Light Flux, Placement



Accessories



Code: 183 Box for installation 322 x 70 x H 95 mm



Code: 153 Suction cup to pull the luminaire



Code: 147 Supported n. of lamps: 1 Power supply 20W/220÷240V - 24Vdc IP67 CLASS II SELV.



Code: 110 Supported n. of lamps: 6 Power supply 70W/220÷240V - 24Vdc IP67 CLASS II SELV EQ. Code: 155 Supported n. of lamps: 3 Power supply 50W/120÷240V - 24Vdc IP67 CLASS II SELV.