# 512012

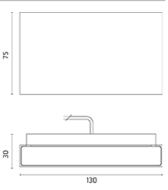
Product Sheet

## Gamma

Square luminaire for installation on wall - surface mounted. Configuration: turned aluminium body (EN AW6060 alloy) and AISI 316L stainless steel fixing bracket. Methacrylate diffuser fixed to the body by a double-sided tape. Double layer coating for high resistance to corrosion: the aluminium components are painted with a double coat using powders that are compliant with QUALICOAT standards: a first layer of epoxy powder (with excellent chemical and mechanical resistance) and a second finishing layer of polyester powder (resistant to UV rays and atmospheric agents). The entire painting process of the aluminium fitting starts from components that have been sandblasted in advance to make the surface more porous and increase the adherence of the paint. Ares effects alkaline and acid washing to clean the surfaces completely, then rinses with demineralised water to remove any residue particles, subsequently a chemical conversion treatment is done to protect against rusting. Protection rating: IP65. In complicate with EN 60598-1 standards. Class of insulation: III. Installation: the luminaire is supplied with a piece of cable (approx. 250mm) for an easy-to-make connection and it is protected against polarity reversal and sudden voltage peak. Parallel wiring required. We recommend the use of a connection system with a protection degree greater than or equal to the protection degree of the luminaire.

#### Gamma Mid-Power LED / Bidirectional





## **Product Code Details**

512012

Light Source



NATURAL WHITE 4000K MID-POWER LEDs 3,6W/24Vdc Total power 5W LED Im 2x278 ÷ OUTPUT Im 2x142 CRI>80 Remote electronic power supply to be ordered




Dimmable on request, acc.: 144,176



ARES s.r.l - Socio Unico v.le dell'Artigianato n.24 - 20881 Bernareggio - MB (Italy) www.aresill.net - flos.outdoor@flos.com

# IP65 ♥ � C €

#### Available Colors for this Version



#### Warnings









Pre-wired with approx 250mm of cable.

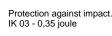
Remote device required

#### Wall Recessed

Recessed wall fitting









Pre-wired with approx 250mm of cable.

Remote device required

### Light Flux, Placement



#### Accessories



Code: 105 Box for installation 106 x 73 H 49 mm



Code: 106 Supported n. of lamps: 1 Power supply dual function Vout 24Vdc: 8W/100÷240V Iout 350mA: 6X1W/100÷240V - IP65 CLASS II SELV EQ.



Code: 175 Supported n. of lamps: 2 Power supply 10W/110÷240V - 24Vdc IP67 CLASS II SELV.



Code: 150 Supported n. of lamps: 1 Power supply dual function Vout 24Vdc: 8W/100÷240V Iout 350mA: 6X1W/100÷240V IP20 CLASS II SELV EQ.



Code: 87 Supported n. of lamps: 2 Power supply 10W/110÷240V - 24Vdc IP20 CLASS II SELV.



Code: 144 Supported n. of lamps: 3 Power supply 17W/110÷240V - 24Vdc (15W@110V) IP20 CLASS II SELV.



Code: 176 Supported n. of lamps: 3 Power supply 17W/110÷240V - 24Vdc (15W@110V) IP67 CLASS II SELV.



Code: 155 Supported n. of lamps: 10 Power supply 50W/120÷240V - 24Vdc IP67 CLASS II SELV.



Code: 156 Supported n. of lamps: 17 Power supply 100W /120÷240V - 24Vdc IP67 CLASS II SELV.



Code: 110 Supported n. of lamps: 13 Power supply 70W/220÷240V - 24Vdc IP67 CLASS II SELV EQ.

Supported n. of lamps: 4

Power supply 20W/220÷240V - 24Vdc

IP67 CLASS II SELV.

Code: 147