
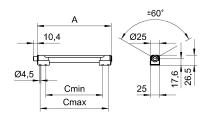
Surface-mounted luminaire LINURA.edge LEA 400/RGB/S

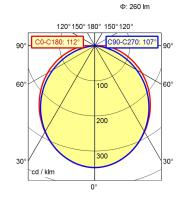
114055000-00802119











Light sourceLEDWork equipmentWithoutConnected load22 - 26 V; DCPower consumptionca. 12 WLuminous fluxapprox. 260 lmLuminous efficiencyapprox. 21 lm/W

Light type/-color adjustable light colors; Red; Green; Blue; Yellow;

Magenta; Cyan; White

Light distributionDirectBeam angle112° / 107°Glare controlScreenSystem of protectionIP 54Class of protectionIII

Technology Multi-stage switchable; -

Operation External

Light source cover

Housing Aluminium/plastic; Anodised, painted; Aluminium

coloured anodised Acrylic (PMMA); Satine

Weight (net) ca. 0,3 kg

Mains leadBuilt-in plug; M12-A-5Designmounted version

Fastening Bracket

Dimension A=615mm,Cmin=570mm,Cmax=600mm

Decorative contrast side partsNatural silver anodisedSpecial features7 colours controllable