
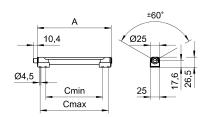
Surface-mounted luminaire LINURA.edge LEA 100/RGB/S

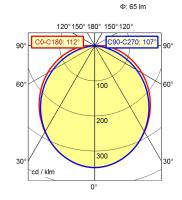
114052000-00802116











Light sourceLEDWork equipmentWithoutConnected load22 - 26 V; DCPower consumptionca. 3 WLuminous fluxapprox. 65 ImLuminous efficiencyapprox. 21 Im/W

Light type/-color adjustable light colors; Red; Green; Blue; Yellow;

Magenta; Cyan; White

Light distributionDirectBeam angle112° / 107°Glare controlScreenSystem of protectionIP 54Class of protectionIII

Technology Multi-stage switchable; -

Operation External

Housing Aluminium/plastic; Anodised, painted; Aluminium

coloured anodised Acrylic (PMMA); Satine

Weight (net) ca. 0,1 kg

Light source cover

Mains leadBuilt-in plug; M12-A-5Designmounted version

Fastening Bracket

Dimension A=195mm,Cmin=150mm,Cmax=180mm

Decorative contrast side partsNatural silver anodisedSpecial features7 colours controllable