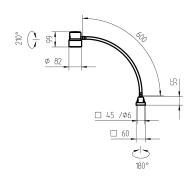
Flexible-tube luminaire SLF 500/750/S

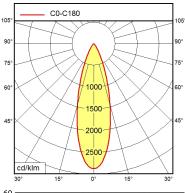
113260000-00641177

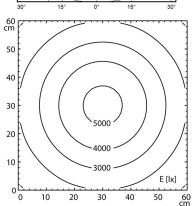


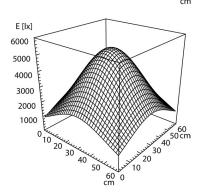












light source work equipment connected load power consumption luminous flux luminous efficiency light type/-color colour temperatur color rendering index light distribution glare control system of protection

class of protection technology operation housing cover arm weight (net)

mains lead fastening

maximum ambient temperature special features

LED without 22-26 V, DC env. 5 W approx. 460 lm approx. 92 lm/W cold white approx. 5.000 K CRI > 70 wide beam; direct screen

> IP 67 switchable; no notice push button

aluminium; painted; black borosilicate

black ca. 1,6 kg

ca. 3,00 m; with free stranded wires

screw-down flange

40 °C

Flood with 30° angle of radiation