# **FLOS**

#### **OUTGRAZE 35 L 900 MM**

Beam angle 17°

Mounting Ceiling surface, Wall surface

Lamps description Power Led: 23W - 1800 lm ≠ \*FIXT 1337 lm - 2700K/CRI 80 -

48V (\*FIXT Im = Medium Optic)

**Environment** Indoor, Outdoor

**Notes** We recommend using a connection system with a degree of

protection greater than or equal to the degree of protection

of the luminaire.

**Technical description** Central body in extruded aluminum, end cap in die-cast

aluminum. Optics made with constant pitch between the lenses to offer a homogeneous luminous flux even in case of multiple lamps installed in a continuous line. High resistance external coating applied with a double layer of epoxy powders in accordance with the QUALICOAT standard. The first layer of epoxy powder gives chemical and mechanical resistance, the second finishing layer of polyester powder ensures resistance to UV rays and atmospheric agents. The painted surfaces are treated with alkaline and acidic washes, then rinsed with demineralized water, subjected to a chemical conversion treatment to protect against oxidation. Diffuser in extra clear transparent glass, screen-printed and glued to ensure a watertight seal. The installation of the product requires use of steel brackets, to be ordered separately. Luminaire provided with a length of approximately 1500 mm of outgoing neoprene cable on one side. On request it is possible to provide luminaires with loop-through connection for multiple

installation with continuity of line.



Transformer type Electronic
Transformer availability Separate item
Transformer mounting Remote
Emergency Without
Voltage (V) 48

## **PHYSICAL**

IK rating07AimingFixedWeight (kg)2.32Number of headsI



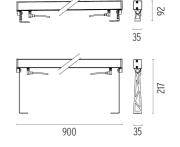
#### Outgraze 35 L 900 mm

designed by FLOS Outdoor

Luminaire for outdoor use for installation on the wall or ceiling with LED light source. 48V power source not included. Driver for remote installation and installation brackets to be ordered separately. Dimmable PWM luminaires.



## **DIMENSIONS**

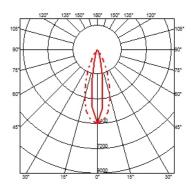
















## Outgraze 35 L 900 mm . Accessories

## **Structural**





F1204001 F1203001
F1204006 F1203006
F1204033 F1203033
F1204030 F1203030
F1204018 F1203018

One pair of long rods L 200 mm.

One pair of short rods L 80 mm.



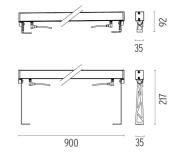
## Outgraze 35 L 900 mm

designed by FLOS Outdoor

Luminaire for outdoor use for installation on the wall or ceiling with LED light source. 48V power source not included. Driver for remote installation and installation brackets to be ordered separately. Dimmable PWM luminaires.



## **DIMENSIONS**



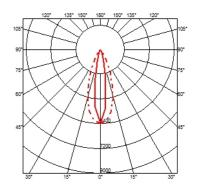














# Outgraze 35 L 900 mm . Accessories

## **Power Supply**







RF25746

Power supply 240W

Power supply 48V 240W / I 10-240V single output DIN RAIL.

RF25753

Power supply 60W

Power supply 48V 60W / I 10-240V IP67 Class I selv eq.

## **Electrical**





F1206000

3/4 way terminal block 3 poles IP68

7-12 mm cables

F1205000

2 way terminal block 3 poles IP68

7-12 mm cables

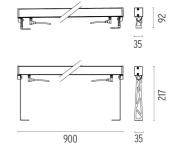
## Outgraze 35 L 900 mm

designed by FLOS Outdoor

Luminaire for outdoor use for installation on the wall or ceiling with LED light source. 48V power source not included. Driver for remote installation and installation brackets to be ordered separately. Dimmable PWM luminaires.

F4290001 White
F4290006 Grey
F4290033 Anthracite
F4290030 Black
F4290018 Deep brown

## **DIMENSIONS**



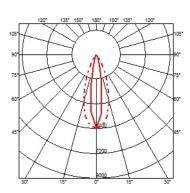














# Outgraze 35 L 900 mm . Lamps



#### **Power LED**

Lamp category:

LED

Socket:

Special base

Lamp type:

Power LED



## Outgraze 35 L 900 mm

designed by FLOS Outdoor

Luminaire for outdoor use for installation on the wall or ceiling with LED light source. 48V power source not included. Driver for remote installation and installation brackets to be ordered separately. Dimmable PWM luminaires.



## **DIMENSIONS**

