

#### **OUTGRAZE 48 L 600 MM**

29° Beam angle

**Mounting** Ceiling surface, Wall surface

Lamps description Power Led: 16W - 1440 lm ≠ \*FIXT 1106 lm - 2700K/CRI 80 -

220-240V (\*FIXT Im = Medium Optic)

**Environment** 

**Notes** We recommend using a connection system with a degree of

protection greater than or equal to the degree of protection

of the luminaire.

Central body in extruded aluminum, end cap in die-cast **Technical description** 

aluminum. Optics made with constant pitch between the lenses to offer a homogeneous luminous flux even in case of multiple lamps installed in a continuous line. High resistance external coating applied with a double layer of epoxy powders in accordance with the QUALICOAT standard. The first layer of epoxy powder gives chemical and mechanical resistance, the second finishing layer of polyester powder ensures resistance to UV rays and atmospheric agents. The painted surfaces are treated with alkaline and acidic washes, then rinsed with demineralized water, subjected to a chemical conversion treatment to protect against oxidation. Diffuser in extra clear transparent glass, screen-printed and glued to ensure a watertight seal. The installation of the product requires use of steel brackets, to be ordered separately. Luminaire provided with a length of approximately 1500 mm of outgoing neoprene cable on one side. On request it is possible to provide

luminaires with loop-through connection for multiple

installation with continuity of line.



Transformer type Electronic Transformer availability Included **Transformer mounting** Integral **Emergency** Without 220/240 Voltage (V)

### **PHYSICAL**

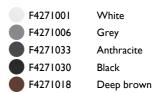
06 **IK** rating **Aiming** Fixed Weight (kg) 2,55 **Number of heads** 1



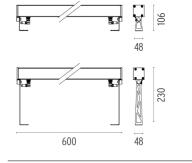
#### Outgraze 48 L 600 mm

designed by FLOS Outdoor

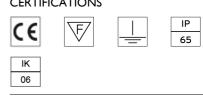
Luminaire for outdoor use for installation on the wall or ceiling with LED light source. Integrated 220/240V power source. Installation brackets, to be ordered separately. Dimmable version on request.

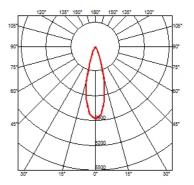


### **DIMENSIONS**



### **CERTIFICATIONS**









## Outgraze 48 L 600 mm . Accessories

### **Structural**





F1204001 F1203001

F1204006 F1203006

F1204033 F1203033

F1204030 F1203030

F1204018 F1203018

One pair of long rods L 200 mm.

One pair of short rods L 80 mm.



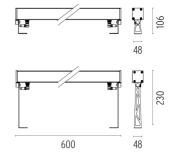
### Outgraze 48 L 600 mm

designed by FLOS Outdoor

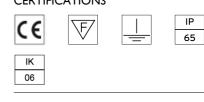
Luminaire for outdoor use for installation on the wall or ceiling with LED light source. Integrated 220/240V power source. Installation brackets, to be ordered separately. Dimmable version on request.

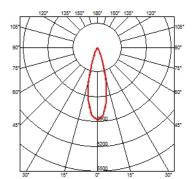


### **DIMENSIONS**



## **CERTIFICATIONS**







## Outgraze 48 L 600 mm . Accessories

### **Electrical**





F1206000

F1205000

3/4 way terminal block 3 poles IP68

7-12 mm cables

2 way terminal block 3 poles IP68

7-12 mm cables

# Outgraze 48 L 600 mm . Lamps



#### **Power LED**

Lamp category:

LED

Socket:

Special base

Lamp type:

Power LED

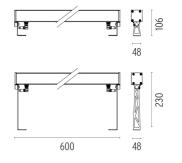
### Outgraze 48 L 600 mm

designed by FLOS Outdoor

Luminaire for outdoor use for installation on the wall or ceiling with LED light source. Integrated 220/240V power source. Installation brackets, to be ordered separately. Dimmable version on request.

F4271001 White
F4271006 Grey
F4271033 Anthracite
F4271030 Black
F4271018 Deep brown

### **DIMENSIONS**



## **CERTIFICATIONS**











