

OUTGRAZE 35 L 900 MM

Beam angle 17°

Mounting Ceiling surface, Wall surface

Lamps description Power Led: 23W - 1950 lm ≠ *FIXT 1448 lm - 3000K/CRI 80 -

48V (*FIXT Im = Medium Optic)

Environment Indoor, Outdoor

Notes We recommend using a connection system with a degree of

protection greater than or equal to the degree of protection

of the luminaire.

Technical description Central body in extruded aluminum, end cap in die-cast

aluminum. Optics made with constant pitch between the lenses to offer a homogeneous luminous flux even in case of multiple lamps installed in a continuous line. High resistance external coating applied with a double layer of epoxy powders in accordance with the QUALICOAT standard. The first layer of epoxy powder gives chemical and mechanical resistance, the second finishing layer of polyester powder ensures resistance to UV rays and atmospheric agents. The painted surfaces are treated with alkaline and acidic washes, then rinsed with demineralized water, subjected to a chemical conversion treatment to protect against oxidation. Diffuser in extra clear transparent glass, screen-printed and glued to ensure a watertight seal. The installation of the product requires use of steel brackets, to be ordered separately. Luminaire provided with a length of approximately 1500 mm of outgoing neoprene cable on one side. On request it is possible to provide luminaires with loop-through connection for multiple

installation with continuity of line.

ELECTRICAL

Transformer type Electronic
Transformer availability Separate item
Transformer mounting Remote
Emergency Without
Voltage (V) 48

PHYSICAL

IK rating07AimingFixedWeight (kg)2.32Number of headsI



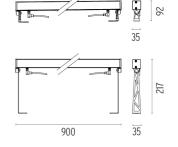
Outgraze 35 L 900 mm

designed by FLOS Outdoor

Luminaire for outdoor use for installation on the wall or ceiling with LED light source. 48V power source not included. Driver for remote installation and installation brackets to be ordered separately. Dimmable PWM luminaires.



DIMENSIONS



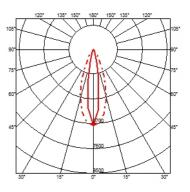
CERTIFICATIONS















Outgraze 35 L 900 mm . Accessories

Structural





F1204001 F1203001

F1204006 F1203006

F1204033 F1203033

F1204030 F1203030

F1204018 F1203018

One pair of long rods L 200 mm.

One pair of short rods L 80 mm.



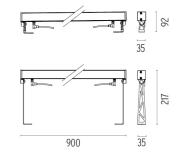
Outgraze 35 L 900 mm

designed by FLOS Outdoor

Luminaire for outdoor use for installation on the wall or ceiling with LED light source. 48V power source not included. Driver for remote installation and installation brackets to be ordered separately. Dimmable PWM luminaires.



DIMENSIONS



CERTIFICATIONS

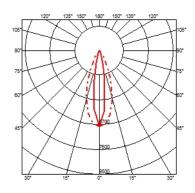














Outgraze 35 L 900 mm . Accessories

Power Supply







RF25746

Power supply 240W

Power supply 48V 240W / I 10-240V single output DIN RAIL.

RF25753

Power supply 60W

Power supply 48V 60W / I 10-240V IP67 Class I selv eq.

Electrical





F1206000

3/4 way terminal block 3 poles IP68

7-12 mm cables

F1205000

2 way terminal block 3 poles IP68

7-12 mm cables

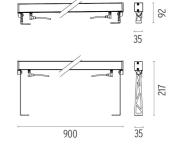
Outgraze 35 L 900 mm

designed by FLOS Outdoor

Luminaire for outdoor use for installation on the wall or ceiling with LED light source. 48V power source not included. Driver for remote installation and installation brackets to be ordered separately. Dimmable PWM luminaires.

F4264001 White
F4264006 Grey
F4264033 Anthracite
F4264030 Black
F4264018 Deep brown

DIMENSIONS



CERTIFICATIONS

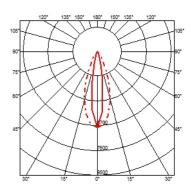








1K





Outgraze 35 L 900 mm . Lamps



Power LED

Lamp category:

LED

Socket:

Special base

Lamp type:

Power LED



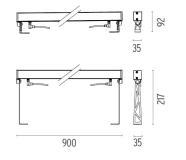
Outgraze 35 L 900 mm

designed by FLOS Outdoor

Luminaire for outdoor use for installation on the wall or ceiling with LED light source. 48V power source not included. Driver for remote installation and installation brackets to be ordered separately. Dimmable PWM luminaires.



DIMENSIONS



CERTIFICATIONS











