### OUTGRAZE 35 L 900 MM

Beam angle	19°
Mounting	Ceiling surface, Wall surface
Lamps description	Power Led: 23W - 1950 lm ≠ *FIXT 1448 lm - 3000K/CRI 80 - 48V (*FIXT lm = Medium Optic)
Environment	Indoor, Outdoor
Notes	We recommend using a connection system with a degree of protection greater than or equal to the degree of protection of the luminaire.
Technical description	Central body in extruded aluminum, end cap in die-cast aluminum. Optics made with constant pitch between the lenses to offer a homogeneous luminous flux even in case of multiple lamps installed in a continuous line. High resistance external coating applied with a double layer of epoxy powders in accordance with the QUALICOAT standard. The first layer of epoxy powder gives chemical and mechanical resistance, the second finishing layer of polyester powder ensures resistance to UV rays and atmospheric agents. The painted surfaces are treated with alkaline and acidic washes, then rinsed with demineralized water, subjected to a chemical conversion treatment to protect against oxidation. Diffuser in extra clear transparent glass, screen-printed and glued to ensure a watertight seal. The installation of the product requires use of steel brackets, to be ordered separately. Luminaire provided with a length of approximately 1500 mm of outgoing neoprene cable on one side. On request it is possible to provide luminaires with loop-through connection for multiple installation with continuity of line.

## ELECTRICAL

Transformer type
Transformer availability
Transformer mounting
Emergency
Voltage (V)

Electronic Separate item

Remote

Without 48

07

I

Fixed 2.32

# PHYSICAL

IK rating	
Aiming	
Weight (kg)	
Number of heads	

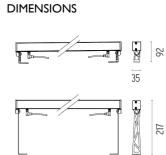


### Outgraze 35 L 900 mm

designed by FLOS Outdoor

Luminaire for outdoor use for installation on the wall or ceiling with LED light source. 48V power source not included. Driver for remote installation and installation brackets to be ordered separately. Dimmable PWM luminaires.



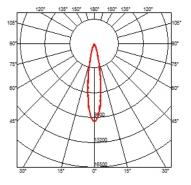




### CERTIFICATIONS



35






# Outgraze 35 L 900 mm . Accessories

#### Structural







One pair of long rods L 200 mm.

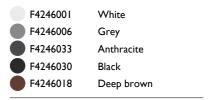
One pair of short rods L 80 mm.



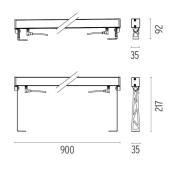
### Outgraze 35 L 900 mm

designed by FLOS Outdoor

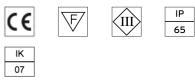
Luminaire for outdoor use for installation on the wall or ceiling with LED light source. 48V power source not included. Driver for remote installation and installation brackets to be ordered separately. Dimmable PWM luminaires.

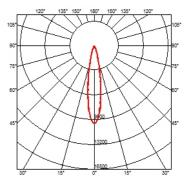






### CERTIFICATIONS





# Outgraze 35 L 900 mm . Accessories

#### **Power Supply**





RF25746

RF25753

#### Power supply 240W

Power supply 48V 240W / I 10-240V single output DIN RAIL. Power supply 48V 60W / I 10-240V IP67 Class I selv eq.

Power supply 60W

## Electrical





```
F1206000
```

F1205000

3/4 way terminal block 3 poles IP68 7-12 mm cables 2 way terminal block 3 poles IP68 7-12 mm cables



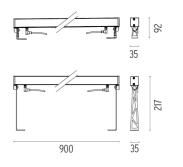
### Outgraze 35 L 900 mm

designed by FLOS Outdoor

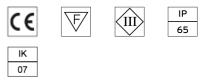
Luminaire for outdoor use for installation on the wall or ceiling with LED light source. 48V power source not included. Driver for remote installation and installation brackets to be ordered separately. Dimmable PWM luminaires.

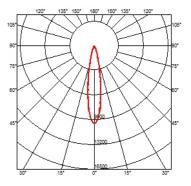
F4246001	White
F4246006	Grey
<b>F</b> 4246033	Anthracite
<b>F</b> 4246030	Black
F4246018	Deep brown

DIMENSIONS



# CERTIFICATIONS





Outgraze 35 L 900 mm . Lamps



Power LED

Lamp category: LED Socket: Special base Lamp type:

Power LED



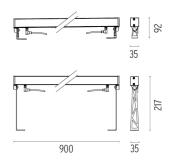
### Outgraze 35 L 900 mm

designed by FLOS Outdoor

Luminaire for outdoor use for installation on the wall or ceiling with LED light source. 48V power source not included. Driver for remote installation and installation brackets to be ordered separately. Dimmable PWM luminaires.







# CERTIFICATIONS



