FLOS

CAMOUFLAGE 140 MM

Beam angle	157°	
Mounting	Wall surface	
Lamps description	Mid-Power Led: 8W - 786 lm ≠ FIXT 474 lm - 2700K/CRI 80 - 24V	
Environment	Indoor, Outdoor	
Notes	We recommend using a connection system with a degree of protection greater than or equal to the degree of protection of the luminaire.	
Technical description	a poured cement plate reinforced with fiberglass using a single component high strength, high-resistance adhesive. The Primer version is painted after installation with normal water-based colors (tempera, stucco, water-based paints) to ensure maximum uniformity with the architecture. The aluminum versions are finished with a high-resistance coating: after a sandblasting treatment of all components to make the surface porous and ensure a greater adhesion of the paint, the external coating is applied with a double layer with epoxy powders according to the QUALICOAT standard. The first	Car desi Coll use, light inclu mm requ the opti

ELECTRICAL

Transformer type Transformer availability Transformer mounting Emergency Voltage (V) Electronic Separate item Integral, Remote Without 24

PHYSICAL

Aiming		
Diameter (mm)		
Weight (kg)		
Number of heads		

Fixed 140 max 0,45 1



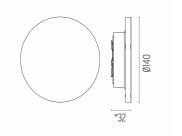
Camouflage 140 mm

lesigned by Piero Lissoni

Collection of products for outdoor use, for wall installation with LED light source. 24V power source not included. Includes power cable of 100 mm. The driver can be installed remotely (remote housing not required) or housed at the back of the luminaire by means of a suitable optional remote housing.

F1310000	Primer
F1310001	White
F1310006	Grey
F1310018	Deep brown
F1310030	Black
F1310033	Anthracite
F1310087	Basaltina Stone
F1310089	Concrete
F1310090	Crema d'orcia stone

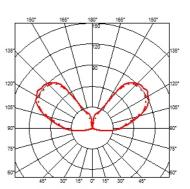
DIMENSIONS



*Concrete, crema d'orcia, basaltina H = 35 mm.

CERTIFICATIONS





FLOS



Camouflage 140 mm . Accessories

Power Supply







Power supply I0W

Power supply for remote installation 24V 10VV / 110-240V IP20 Class II selv. RF25750

Power supply 17W

Power supply for remote installation 24V DC 17W / 110-240V (15W 110V) IP20 Class II selv. RF25755

Power supply 50W


Power supply for remote installation 24V DC 50W / 120-240V IP67 Class II selv.



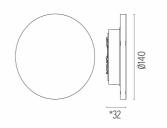
Camouflage 140 mm

designed by Piero Lissoni

Collection of products for outdoor use, for wall installation with LED light source. 24V power source not included. Includes power cable of 100 mm. The driver can be installed remotely (remote housing not required) or housed at the back of the luminaire by means of a suitable optional remote housing.



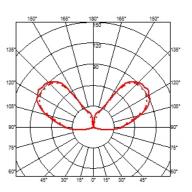
DIMENSIONS



*Concrete, crema d'orcia, basaltina H = 35 mm.

CERTIFICATIONS





Camouflage 140 mm . Accessories









RF25749 Power supply 70W

Power supply for remote installation 24V DC 70W / 220-240V IP67 Class II selv.

Power supply 100W Power supply for remote installation 24V DC 100W / 120-240V IP67 Class II selv.

RF25756

RF25748

Power supply 8W

Power supply for remote installation 24V 8W / 110-240V IP65 Class II selv.



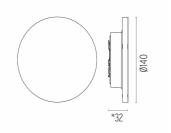
Camouflage 140 mm

designed by Piero Lissoni

Collection of products for outdoor use, for wall installation with LED light source. 24V power source not included. Includes power cable of 100 mm. The driver can be installed remotely (remote housing not required) or housed at the back of the luminaire by means of a suitable optional remote housing.



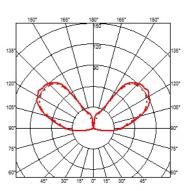
DIMENSIONS



*Concrete, crema d'orcia, basaltina H = 35 mm.

CERTIFICATIONS







RF25752

Power supply 20W

Power supply for remote installation 24V DC 20W / 220-240V IP67 Class II selv.

Mounting



FLOS

Camouflage 140 mm . Lamps



Mid-Power LED

Lamp category: LED Socket: Special base

Lamp type: Power LED



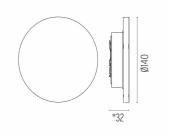
Camouflage 140 mm

designed by Piero Lissoni

Collection of products for outdoor use, for wall installation with LED light source. 24V power source not included. Includes power cable of 100 mm. The driver can be installed remotely (remote housing not required) or housed at the back of the luminaire by means of a suitable optional remote housing.



DIMENSIONS



*Concrete, crema d'orcia, basaltina H = 35 mm.

CERTIFICATIONS



