

BELLHOP WALL

Beam angle 85°

Mounting Wall surface

Power LED: 8W - 783 lm ≠ FIXT 551 lm - 2700K/CRI 80 - 100-240V Lamps description

Environment Outdoor

Technical description Wall light version of the Bellhop Outdoor Collection for

diffuse light, made of extruded and die-cast aluminium or stainless steel.



ELECTRICAL

Transformer type Electronic Transformer availability Included **Transformer mounting** Integral Without **Emergency** Voltage (V) 100/240

PHYSICAL

Aiming Fixed

Weight (kg) 0,80 (1,10 Kg Stainless Steel)

Number of heads



Bellhop Wall

designed by Edward Barber and Jay Osgerby

100/240V power supply Integrated. Direct wall attachment. Each luminaire is equipped with a segment of 20 cm cable for connection inside the luminaire body. Suggested connection with 2 way terminal block 3 phases IP68, to be ordered separately.

F003C21A001 White

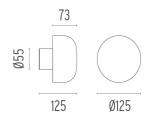
F003C21A006 Grey

F003C2IA033 Anthracite F003C21A030 Black

F003C2IA0I8 Deep brown

F003C21A005 Stainless steel

DIMENSIONS



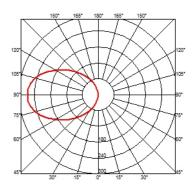
CERTIFICATIONS













Bellhop Wall . Lamps



Power LED

Lamp category:

LED

Socket:

Special base

Lamp type:

Power LED



Bellhop Wall

designed by Edward Barber and Jay Osgerby

100/240V power supply Integrated. Direct wall attachment. Each luminaire is equipped with a segment of 20 cm cable for connection inside the luminaire body. Suggested connection with 2 way terminal block 3 phases IP68, to be ordered separately.

F003C2IA00I White

F003C21A006 Grey

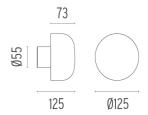
F003C21A033 Anthracite

F003C21A030 Black

F003C2IA018 Deep brown

F003C21A005 Stainless steel

DIMENSIONS



CERTIFICATIONS







IP 65