

BELVEDERE SPOT PICK

Beam angle 16° Medium **Mounting** Ground spike

Lamps description Power LED: 6W - 570 lm ≠ FIXT 423 lm - 4000K/CRI 80 - 100-240V

Environment Outdoor

Notes We recommend using a connection system with a degree of

protection greater than or equal to the degree of protection

of the luminaire.

Technical description Family of adjustable outdoor LED lighting luminaires (double

rotation, vertical and horizontal axle) suitable for floor installations

(ground or buried) and with integrated power supply box.

ELECTRICAL

Transformer type Electronic
Transformer availability Included
Transformer mounting Integral
Emergency Without
Voltage (V) 100/240

PHYSICAL

Aiming Adjustable
Weight (kg) 1,05
Number of heads I





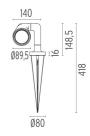
Belvedere Spot Pick

designed by Antonio Citterio with Toan Nguyen

100/240V power supply included. Included 2 way terminal block 3 phases IP68 (7-12 mm cable). 24V Dimmable version available on request.

F001F42A001 White
F001F42A006 Grey
F001F42A033 Anthracite
F001F42A030 Black
F001F42A018 Deep brown

DIMENSIONS



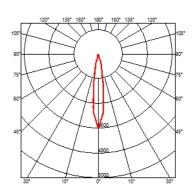
CERTIFICATIONS











FLOS

Belvedere Spot Pick . Accessories

Optical







F001Z010000

Spot visor

F001Z030000

Spot visor with honeycomb

F001Z040000

Spot visor with flood lens

Mounting



F001Z020000

Box for ground installation



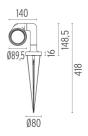
Belvedere Spot Pick

designed by Antonio Citterio with Toan Nguyen

100/240V power supply included. Included 2 way terminal block 3 phases IP68 (7-12 mm cable). 24V Dimmable version available on request.

F001F42A001 White
F001F42A006 Grey
F001F42A033 Anthracite
F001F42A030 Black
F001F42A018 Deep brown

DIMENSIONS



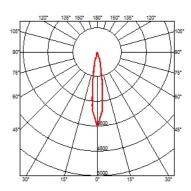
CERTIFICATIONS














Belvedere Spot Pick . Accessories

Electrical



F990E00A000

Surge protection device

Surge protection device. 275Vac. Maximum discharge current 10KA (8/20us). Maximum operating current 5A. Suitable for series connection. IP66.

Belvedere Spot Pick. Lamps



Power LED

Lamp category:

LED

Socket:

Special base

Lamp type:

Power LED



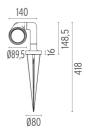
Belvedere Spot Pick

designed by Antonio Citterio with Toan Nguyen

100/240V power supply included. Included 2 way terminal block 3 phases IP68 (7-12 mm cable). 24V Dimmable version available on request.

F001F42A001 White
F001F42A006 Grey
F001F42A033 Anthracite
F001F42A030 Black
F001F42A018 Deep brown

DIMENSIONS



CERTIFICATIONS









