

BELVEDERE SPOT PICK

Beam angle 10° Spot **Mounting** Ground spike

Power LED: 6W - 570 lm ≠ FIXT 473 lm - 4000K/CRI 80 - 100-240V Lamps description

Environment Outdoor

Notes We recommend using a connection system with a degree of

protection greater than or equal to the degree of protection

of the luminaire.

Technical description Family of adjustable outdoor LED lighting luminaires (double

rotation, vertical and horizontal axle) suitable for floor installations

(ground or buried) and with integrated power supply box.

ELECTRICAL

Transformer type Electronic Transformer availability Included **Transformer mounting** Integral **Emergency** Without 100/240 Voltage (V)

PHYSICAL

Aiming Adjustable 1,05 Weight (kg) I **Number of heads**





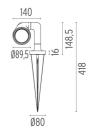
Belvedere Spot Pick

designed by Antonio Citterio with Toan Nguyen

100/240V power supply included. Included 2 way terminal block 3 phases IP68 (7-12 mm cable). 24V Dimmable version available on request.

F001F41A001 White F001F41A006 Grey F001F41A033 Anthracite F001F41A030 Black F001F41A018 Deep brown

DIMENSIONS



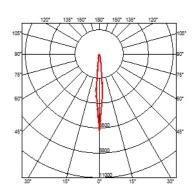
CERTIFICATIONS











FLOS

Belvedere Spot Pick . Accessories

Optical







F001Z010000

Spot visor

F001Z030000

Spot visor with honeycomb

F001Z040000

Spot visor with flood lens

Belvedere Spot Pick

designed by Antonio Citterio with Toan Nguyen

100/240V power supply included. Included 2 way terminal block 3 phases IP68 (7-12 mm cable). 24V Dimmable version available on request.

F001F41A001 White
F001F41A006 Grey
F001F41A033 Anthracite
F001F41A030 Black
F001F41A018 Deep brown

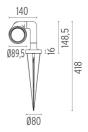
Mounting



F001Z020000

Box for ground installation

DIMENSIONS



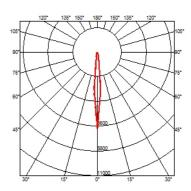
CERTIFICATIONS














Belvedere Spot Pick . Accessories

Electrical



F990E00A000

Surge protection device

Surge protection device. 275Vac. Maximum discharge current 10KA (8/20us). Maximum operating current 5A. Suitable for series connection. IP66.

Belvedere Spot Pick. Lamps



Power LED

Lamp category:

LED

Socket:

Special base

Lamp type:

Power LED




Belvedere Spot Pick

designed by Antonio Citterio with Toan Nguyen

100/240V power supply included. Included 2 way terminal block 3 phases IP68 (7-12 mm cable). 24V Dimmable version available on request.

F001F41A001 White
F001F41A006 Grey
F001F41A033 Anthracite
F001F41A030 Black
F001F41A018 Deep brown

DIMENSIONS



CERTIFICATIONS









