# FLOS

#### **BELVEDERE SPOT F2**

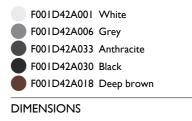
| Beam angle            | 16° Medium   |
|-----------------------|--|
| Mounting              | Ground   |
| Lamps description     | Power LED: 6W - 570 lm ≠ FIXT 423 lm - 4000K/CRI 80 - 100-240V   |
| Environment           | Outdoor  |
| Notes                 | We recommend using a connection system with a degree of protection greater than or equal to the degree of protection of the luminaire. |
| Technical description | Family of adjustable outdoor LED lighting luminaires (double rotation, vertical and horizontal axle) suitable for floor installations  |

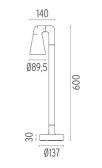
(ground or buried) and with integrated power supply box.

### Belvedere Spot F2

designed by Antonio Citterio with Toan Nguyen

100/240V power supply included. Ready for installation on rigid base. Box for ground installation to be ordered separately. Included 2 way terminal block 3 phases IP68 (7-12 mm cable).

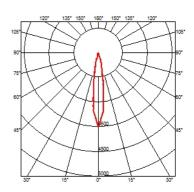




CERTIFICATIONS

CE





### ELECTRICAL

| Iransformer type         |
|--------------------------|
| Transformer availability |
| Transformer mounting     |
| Emergency                |
| Voltage (V)              |

Electronic Included Integral Without 100/240

### PHYSICAL

Aiming Weight (kg) Number of heads Adjustable 1,70 1



F2 nio Citterio

## FLOS

### Belvedere Spot F2. Accessories

Optical



F001Z010000

Spot visor



F001Z030000

Spot visor with honeycomb



F001Z040000

Spot visor with flood lens



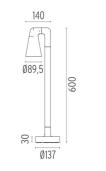
Belvedere Spot F2 designed by Antonio Citterio with

Toan Nguyen

100/240V power supply included. Ready for installation on rigid base. Box for ground installation to be ordered separately. Included 2 way terminal block 3 phases IP68 (7-12 mm cable).



DIMENSIONS





### Mounting




F001Z020000

Box for ground installation

# FLOS

### Belvedere Spot F2. Accessories

### Electrical



F990E00A000

#### Surge protection device

Surge protection device. 275Vac. Maximum discharge current 10KA (8/20us). Maximum operating current 5A. Suitable for series connection. IP66.

### Belvedere Spot F2. Lamps



Power LED

Lamp category: LED Socket: Special base

Lamp type: Power LED



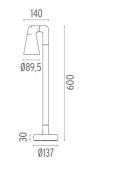
### Belvedere Spot F2

designed by Antonio Citterio with Toan Nguyen

100/240V power supply included. Ready for installation on rigid base. Box for ground installation to be ordered separately. Included 2 way terminal block 3 phases IP68 (7-12 mm cable).



### DIMENSIONS



### CERTIFICATIONS



