

BELVEDERE SPOT F2

10° Spot Beam angle **Mounting** Ground

Power LED: 6W - 530 lm ≠ FIXT 440 lm - 3000K/CRI 80 - 100-240V Lamps description

Environment Outdoor

Notes We recommend using a connection system with a degree of

protection greater than or equal to the degree of protection

of the luminaire.

Technical description Family of adjustable outdoor LED lighting luminaires (double rotation, vertical and horizontal axle) suitable for floor installations

(ground or buried) and with integrated power supply box.

ELECTRICAL

Transformer type Electronic Transformer availability Included Transformer mounting Integral **Emergency** Without 100/240 Voltage (V)

PHYSICAL

Aiming Adjustable 1,70 Weight (kg) **Number of heads**





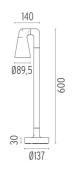
Belvedere Spot F2

designed by Antonio Citterio with Toan Nguyen

100/240V power supply included. Ready for installation on rigid base. Box for ground installation to be ordered separately. Included 2 way terminal block 3 phases IP68 (7-12 mm cable).

F001D31A001 White F001D31A006 Grey F001D31A033 Anthracite F001D31A030 Black F001D31A018 Deep brown

DIMENSIONS

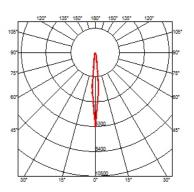


CERTIFICATIONS











Belvedere Spot F2. Accessories

Optical









F001Z030000

F001Z040000

Spot visor

Spot visor with honeycomb

Spot visor with flood lens

Belvedere Spot F2

designed by Antonio Citterio with Toan Nguyen

100/240V power supply included. Ready for installation on rigid base. Box for ground installation to be ordered separately. Included 2 way terminal block 3 phases IP68 (7-12 mm cable).

F001D31A001 White F001D31A006 Grey F001D31A033 Anthracite F001D31A030 Black F001D31A018 Deep brown

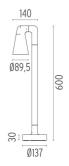
Mounting



F001Z020000

Box for ground installation

DIMENSIONS



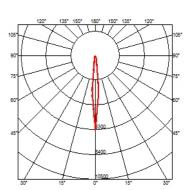
CERTIFICATIONS














Belvedere Spot F2 . Accessories

Electrical



F990E00A000

Surge protection device

Surge protection device. 275Vac. Maximum discharge current 10KA (8/20us). Maximum operating current 5A. Suitable for series connection. IP66.

Belvedere Spot F2. Lamps



Power LED

Lamp category:

LED

Socket:

Special base

Lamp type:

Power LED



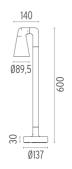
Belvedere Spot F2

designed by Antonio Citterio with Toan Nguyen

100/240V power supply included. Ready for installation on rigid base. Box for ground installation to be ordered separately. Included 2 way terminal block 3 phases IP68 (7-12 mm cable).

F001D31A001 White
F001D31A006 Grey
F001D31A033 Anthracite
F001D31A030 Black
F001D31A018 Deep brown

DIMENSIONS



CERTIFICATIONS









