

BELVEDERE SPOT F2

Beam angle28° FloodMountingGround

Lamps description Power LED: 6W - 513 lm ≠ FIXT 351 lm - 2700K/CRI 80 - 100-240V

Environment Outdoor

Notes We recommend using a connection system with a degree of

protection greater than or equal to the degree of protection

of the luminaire.

Technical descriptionFamily of adjustable outdoor LED lighting luminaires (double rotation, vertical and horizontal axle) suitable for floor installations

(ground or buried) and with integrated power supply box.

ELECTRICAL

Transformer type Electronic
Transformer availability Included
Transformer mounting Integral
Emergency Without
Voltage (V) 100/240

PHYSICAL

Aiming Adjustable
Weight (kg) 1,70
Number of heads I





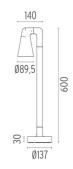
Belvedere Spot F2

designed by Antonio Citterio with Toan Nguyen

100/240V power supply included. Ready for installation on rigid base. Box for ground installation to be ordered separately. Included 2 way terminal block 3 phases IP68 (7-12 mm cable).

F001D23A001 White
F001D23A006 Grey
F001D23A033 Anthracite
F001D23A030 Black
F001D23A018 Deep brown

DIMENSIONS



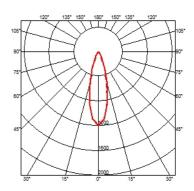
CERTIFICATIONS













Belvedere Spot F2. Accessories

Optical









F001Z030000

F001Z040000

Spot visor Spot visor with honeycomb

Spot visor with flood lens

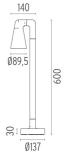
Belvedere Spot F2

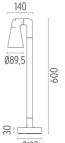
designed by Antonio Citterio with Toan Nguyen

100/240V power supply included. Ready for installation on rigid base. Box for ground installation to be ordered separately. Included 2 way terminal block 3 phases IP68 (7-12 mm cable).

F001D23A001 White F001D23A006 Grey F001D23A033 Anthracite F001D23A030 Black F001D23A018 Deep brown

DIMENSIONS





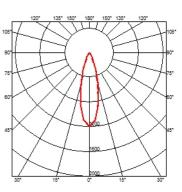
CERTIFICATIONS











Mounting




F001Z020000

Box for ground installation



Belvedere Spot F2 . Accessories

Electrical



F990E00A000

Surge protection device

Surge protection device. 275Vac. Maximum discharge current 10KA (8/20us). Maximum operating current 5A. Suitable for series connection. IP66.

Belvedere Spot F2. Lamps



Power LED

Lamp category:

LED

Socket:

Special base

Lamp type:

Power LED



Belvedere Spot F2

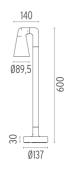
designed by Antonio Citterio with Toan Nguyen

100/240V power supply included. Ready for installation on rigid base. Box for ground installation to be ordered separately. Included 2 way terminal block 3 phases IP68 (7-12 mm cable).

F001D23A001 White
F001D23A006 Grey
F001D23A033 Anthracite
F001D23A030 Black

F001D23A018 Deep brown

DIMENSIONS



CERTIFICATIONS









