

BELVEDERE SPOT FI

Beam angle 10° Spot **Mounting** Ground

Power LED: 6W - 530 lm ≠ FIXT 440 lm - 3000K/CRI 80 - 100-240V Lamps description

Environment Outdoor

Notes We recommend using a connection system with a degree of

protection greater than or equal to the degree of protection

of the luminaire.

Technical description Family of adjustable outdoor LED lighting luminaires (double rotation, vertical and horizontal axle) suitable for floor installations

(ground or buried) and with integrated power supply box.



Transformer type Electronic Transformer availability Included **Transformer mounting** Integral **Emergency** Without 100/240 Voltage (V)

PHYSICAL

Aiming Adjustable 1,05 Weight (kg) **Number of heads**





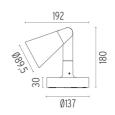
Belvedere Spot FI

designed by Antonio Citterio with Toan Nguyen

100/240V power supply included. Ready for installation on rigid base. Box for ground installation to be ordered separately. Included 2 way terminal block 3 phases IP68 (7-12 mm cable). 24V Dimmable version available on request.

F001C31A001 White F001C31A006 Grey F001C31A033 Anthracite F001C31A030 Black F001C31A018 Deep brown

DIMENSIONS



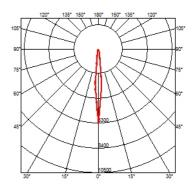
CERTIFICATIONS













Belvedere Spot FI. Accessories

Optical







F001Z010000

Spot visor

0000 F001Z030000

Spot visor with

honeycomb

F001Z040000

Spot visor with flood lens

Belvedere Spot FI

designed by Antonio Citterio with Toan Nguyen

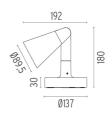
100/240V power supply included. Ready for installation on rigid base. Box for ground installation to be ordered separately. Included 2 way terminal block 3 phases IP68 (7-12 mm cable). 24V Dimmable version available on request.

F001C31A001 White F001C31A006 Grey

F001C31A033 Anthracite

F001C31A030 Black
F001C31A018 Deep brown

DIMENSIONS



Mounting



F001Z020000

Box for ground installation

CERTIFICATIONS

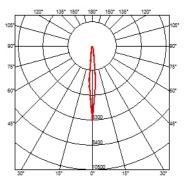






ΙP


65





Belvedere Spot FI. Accessories

Electrical



F990E00A000

Surge protection device

Surge protection device. 275Vac. Maximum discharge current 10KA (8/20us). Maximum operating current 5A. Suitable for series connection. IP66.

Belvedere Spot FI . Lamps



Power LED

Lamp category:

LED

Socket:

Special base

Lamp type:

Power LED



Belvedere Spot FI

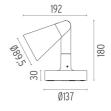
designed by Antonio Citterio with Toan Nguyen

100/240V power supply included. Ready for installation on rigid base. Box for ground installation to be ordered separately. Included 2 way terminal block 3 phases IP68 (7-12 mm cable). 24V Dimmable version available on request.

F001C31A001 White
F001C31A006 Grey
F001C31A033 Anthracite
F001C31A030 Black

F001C31A018 Deep brown

DIMENSIONS



CERTIFICATIONS









