

### **BELVEDERE CLOVE | DIMMABLE |-10V**

Beam angle 100° **Mounting** Ground

Power LED: 8,4W - 873 lm ≠ FIXT 703 lm - 4000K/CRI 80 - 100-240V Lamps description

**Environment** Outdoor

**Notes** We recommend using a connection system with a degree of

protection greater than or equal to the degree of protection

of the luminaire.

**Technical description** 

Family of outdoor products consisting of luminaires with a pole of two different heights and suitable for floor installations

(ground or buried) and with integrated power supply box.

## **ELECTRICAL**

Transformer type Electronic dimmable I-10V

Transformer availability Included **Transformer mounting** Integral **Emergency** Without 110/240 Voltage (V)

### **PHYSICAL**

**Aiming** Fixed 1.70 Weight (kg) **Number of heads** 





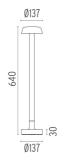
#### Belvedere Clove I Dimmable I-I0V

designed by Antonio Citterio with Toan Nguyen

100/240V power supply included. Ready for installation on rigid base. Box for ground installation to be ordered separately. Included 2 way terminal block 3 phases IP68 (7-12 mm cable).

F001A41B001 White F001A41B006 Grey F001A41B033 Anthracite F001A41B030 Black F001A41B018 Deep brown

### **DIMENSIONS**



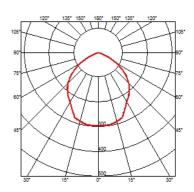
### **CERTIFICATIONS**













### Belvedere Clove I Dimmable I-10V . Accessories


### Mounting



F001Z020000

Box for ground installation

### **Electrical**



F990E00A000

## Surge protection device

Surge protection device. 275Vac. Maximum discharge current 10KA (8/20us). Maximum operating current 5A. Suitable for series connection. IP66.



### Belvedere Clove I Dimmable I-I0V

designed by Antonio Citterio with Toan Nguyen

100/240V power supply included. Ready for installation on rigid base. Box for ground installation to be ordered separately. Included 2 way terminal block 3 phases IP68 (7-12 mm cable).

F001A41B001 White
F001A41B006 Grey
F001A41B033 Anthracite
F001A41B030 Black
F001A41B018 Deep brown

### **DIMENSIONS**



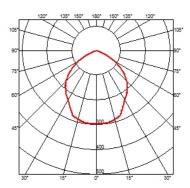
### **CERTIFICATIONS**













# Belvedere Clove I Dimmable I-10V . Lamps



### **Power LED**

Lamp category:

LED

Socket:

Special base

Lamp type:

Power LED



### Belvedere Clove I Dimmable I-I0V

designed by Antonio Citterio with Toan Nguyen


100/240V power supply included. Ready for installation on rigid base. Box for ground installation to be ordered separately. Included 2 way terminal block 3 phases IP68 (7-12 mm cable).

F001A41B001 White
F001A41B006 Grey
F001A41B033 Anthracite

F001A41B030 Black

F001A41B018 Deep brown

### **DIMENSIONS**



### **CERTIFICATIONS**









