

SUPER FLAT SURFACE 120X20 NO DIMMABLE

Number of heads

Mounting Ceiling surface

Lamps description Top LED 4000K CRI 80

Luminaire luminous flux Extreme Cut-off. See reference number

Voltage (V) 220/240 **Environment** Indoor

Notes Total consumption of the system: 52W. Light source: max.

7660 lm. Luminous efficiency of luminaire: max. 151 lm/W.

OPTICAL

Light controller description Protection glass

Aiming Fixed Light distribution symmetry Symmetric 90° Beam angle


ELECTRICAL

Transformer availability Included **Transformer mounting** Integral Transformer type Electronic Without **Emergency Insulation class** Class I

PHYSICAL

Construction material Extruded aluminum or Injected aluminum

Weight (kg) 4,88

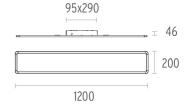


Super Flat Surface 120x20 No Dimmable designed by FLOS Architectural

Surface mounted general lighting LED luminaire. Power supply included.

09.6031.14A - 2715lm Black 09.6031.30A - 2715lm White

09.6031.02A - 2715lm Grey



CERTIFICATIONS









ΙP 20

Flos.architectural@flos.com www.flos.com



Super Flat Surface I 20x20 No Dimmable . Lamps



Top LED

Lamp category:

LED

Socket:

Special base

Lamp type:

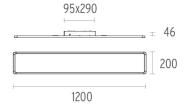
Top LED

Super Flat Surface 120x20 No Dimmable designed by FLOS Architectural

Surface mounted general lighting LED luminaire. Power supply included.

09.6031.14A - 2715lm Black 09.6031.30A - 2715lm White Grey

09.6031.02A - 2715lm



CERTIFICATIONS





ΙP 20







Flos.architectural@flos.com www.flos.com