

SUPER FLAT SUSPENSION 30X30 DOWN DIMMABLE 1-10V

Number of heads

Mounting Pendant

Lamps description **Top LED 3000K CRI 80**

Luminaire luminous flux Extreme Cut-off. See reference number

Voltage (V) 220/240 **Environment** Indoor

Notes Total consumption of the system: 17W. Light source: max.

2210 lm. Luminous efficiency of luminaire: max. 130 lm/W.

OPTICAL

Light controller description Protection glass

Aiming Fixed Light distribution symmetry Symmetric 92° Beam angle

ELECTRICAL

Transformer availability Included **Transformer mounting** Integral


Electronic dimmable I-10V Transformer type

Without **Emergency Insulation class** Class II

PHYSICAL

Construction material Extruded aluminum or Injected aluminum

1,83 Weight (kg)



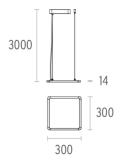


Super Flat Suspension 30x30 Down Dimmable I-10V

designed by FLOS Architectural

General lighting LED luminaire to be suspended from ceiling. Power supply included.

09.5000.14A1V - 1242lm Black 09.5000.30AIV - I242Im White 09.5000.02AIV - I242Im Grey



CERTIFICATIONS











Flos.architectural@flos.com www.flos.com



Super Flat Suspension 30x30 Down Dimmable I-10V . Lamps



Top LED

Lamp category:

LED

Socket:

Special base

Lamp type:

Top LED



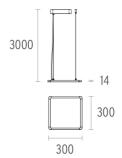
Super Flat Suspension 30x30 Down Dimmable I-10V

designed by FLOS Architectural

General lighting LED luminaire to be suspended from ceiling. Power supply included.

09.5000.14AIV - 1242lm Black09.5000.30AIV - 1242lm White

09.5000.02ATV - 1242Im Grey



CERTIFICATIONS









