UT SPOT TRACK Ø57

Number of heads

Mounting Track mounting

LED Array 21,5W 2150 lm 4000K CRI 90 Lamps description

See reference number Luminaire luminous flux

Voltage (V) 220/240 **Environment** Indoor

Notes

Screening crosspiece, lenses and Honeycomb directly installable on the head of the luminaire without needing any fastening accessory. Installation compatible with Honeycomb + Lense at the same time. FLOS three-phase lighting track luminaires are designed and fully tested for tracks recommended by FLOS. Compatibility is guaranteed with three-phase track produced by Nordic Aluminium.

Compatibility with Eutrac under request.



Reflector finish Aluminum **Aiming** Adjustable Light distribution symmetry Symmetric 39° Flood Beam angle



UT Spot Track Ø57 designed by FLOS Architectural

Spotlight to be installed on 3-phase track. with LED light source. 220-240V, 50-60Hz power supply integrated.

09.4485.30A - 1847lm White 09.4485.14A - 1847lm Black

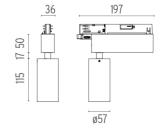
ELECTRICAL

Transformer availability Included Transformer mounting Integral Transformer type Electronic **Emergency** Without **Insulation class** Class II

PHYSICAL

Spot diameter (mm) 57

Aluminium **Construction material** Weight (kg) 0,57



CERTIFICATIONS









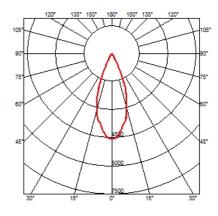














UT Spot Track Ø57 . Accessories

Optical









08.8429.00

Screening Crosspiece

08.8431.00 **Elliptical Lens**

08.8432.00

Flood Lens

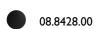
UT Spot Track Ø57 designed by FLOS Architectural

Spotlight to be installed on 3-phase track, with LED light source. 220-240V, 50-60Hz power supply integrated.





09.4485.30A - 1847lm White 09.4485.14A - 1847lm Black

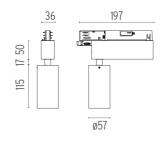




08.0526.00

Honeycomb

Snoot Shielding Cone



CERTIFICATIONS







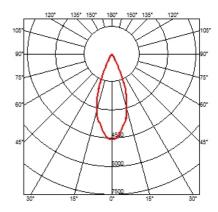












Flos.architectural@flos.com www.flos.com



UT Spot Track Ø57. Lamps



LED Array

Lamp category:

LED

Socket:

Special base

Lamp type:

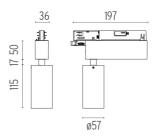
LED Array



UT Spot Track Ø57 designed by FLOS Architectural

Spotlight to be installed on 3-phase track. with LED light source. 220-240V, 50-60Hz power supply integrated.

09.4485.30A - 1847lm White
09.4485.14A - 1847lm Black



CERTIFICATIONS

















