FLOS

BATTERY NO TRIM SMALL 2L

Number of heads2MountingCeiling recessedLamps description2 × LED Array DC 700 mA 20W 2290 lm 3000K CRI 80Luminaire luminous fluxExtreme Cut-off. See reference numberEnvironmentIndoorNotesPre-installation frame must be ordered separately

Aluminum

Adjustable

Symmetric

44° Wide Flood

Separate item

I-10V, Electronic dimmable dali

Electronic, Electronic dimmable, Electronic dimmable

Remote

Without

Class III

OPTICAL

Reflector finish Aiming Light distribution symmetry Beam angle


ELECTRICAL

Transformer availability Transformer mounting Transformer type

Emergency Insulation class

PHYSICAL

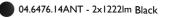
Recessed depth (mm) Construction material Weight (kg) 146 Aluminium 1,89

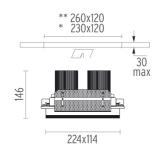




Battery No Trim Small 2L designed by F.A. Porsche

Embedded luminaire with multiple optic bodies for LED light source. Power supply not included. Requires one power supply for each optic body.




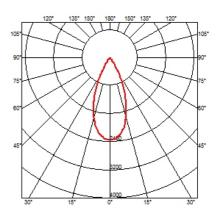


** Inaccessible ceiling

* Accessible ceiling: modular/open

CERTIFICATIONS






FLOS

Battery No Trim Small 2L . Accessories

Optical



Battery No Trim Small 2L. Accessories

Power Supply







Constant Current Power Supply for LED. 32W

Continuous current power supply of 32W, 230/240V - 50/60Hz with power current selected through adjustable 350/500/700 mA switch by trailing and leading edge dimming or push dimming.

Maximum lenght of 1.5 mm2 secundary conductor (m): 10

Maximum lenght of 2.5 mm2 secundary conductor (m): 15





Continuous current power supply of 13-42W

Continuous current power supply of 13-42W, 220/240V - 50/60Hz with power current selected through adjustable 300/ 350/400/450/500/550/600/650/700/ 750/800/850/900/950/1000/1050 mA.

Maximum lenght of 1.5 mm2 secundary conductor (m): 10

Maximum lenght of 2.5 mm2 secundary conductor (m): 15

60.8533

Constant Current Power Supply for LED. 25W

adjustable 350/500/700mA I-10V switch or push dimming.

Maximum lenght of 1.5 mm2 secundary conductor (m): 10

Maximum lenght of 2.5 mm2 secundary conductor (m): 15

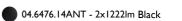
Continuous current power supply of 25W, 120-240V - 50/60Hz with power current selected through

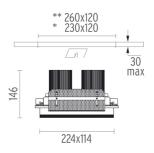
Maximum lenght of 1.5 mm2



Battery No Trim Small 2L designed by F.A. Porsche

Embedded luminaire with multiple optic bodies for LED light source. Power supply not included. Requires one power supply for each optic body.

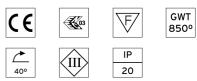


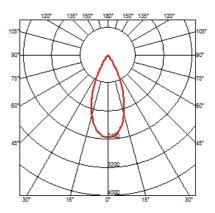


** Inaccessible ceiling *

Accessible ceiling: modular/open

CERTIFICATIONS







Constant Current Power Supply for LED. 25-50W

Continuous current power supply of 25-50W, 220/240V - 50/60Hz with power current selected through adjustable 350/500/550/650/700/750/850/ 900/1050mA Dali switch, 1-10V witch or such dimski switch or push dimming.

secundary conductor (m): 10

Maximum lenght of 2.5 mm2 secundary conductor (m): 15

FLOS

Battery No Trim Small 2L . Accessories

Mounting



08.8524.00

Pre-installation frame

Pre-installation frame small 2 lights

Battery No Trim Small 2L . Lamps



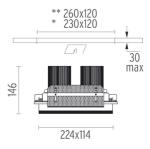
LED Array LED Socket: Special base Lamp type: LED Array



Battery No Trim Small 2L designed by F.A. Porsche

Embedded luminaire with multiple optic bodies for LED light source. Power supply not included. Requires one power supply for each optic body.





** Inaccessible ceiling
* Accessible ceiling: modular/open

CERTIFICATIONS

