# FLOS

#### **BATTERY TRIM SMALL 2L**

Number of heads Mounting Lamps description Luminaire luminous flux Environment

OPTICAL

**Reflector finish** Aiming Light distribution symmetry Beam angle

### ELECTRICAL

**Transformer availability** Transformer mounting **Transformer type** 

Emergency Insulation class

#### PHYSICAL

**Recessed depth (mm) Construction material** Weight (kg)

149 Aluminium 1,24

2

Indoor

Aluminum

Adjustable

Symmetric

29° Flood

Separate item

I-IOV, Electronic dimmable dali

Remote

Without

Class III

Ceiling recessed

2 x LED Array DC 700 mA 20W 2290 lm 3000K CRI 80

Electronic, Electronic dimmable, Electronic dimmable

Extreme Cut-off. See reference number

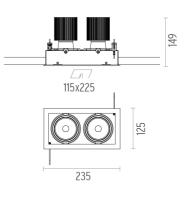





**Battery Trim Small 2L** designed by F.A. Porsche

Embedded luminaire with multiple optic bodies for LED light source. Power supply not included. Requires one power supply for each optic body.





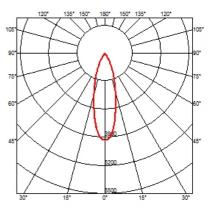
### CERTIFICATIONS





\F,

IP



# FLOS

# **Battery Trim Small 2L** . Accessories

#### Optical



...

# (

### **Battery Trim Small 2L**. Accessories

#### **Power Supply**







#### **Constant Current Power** Supply for LED. 32W

Continuous current power supply of 32W, 230/240V - 50/60Hz with power current selected through adjustable 350/500/700 mA switch by trailing and leading edge dimming or push dimming.

Maximum lenght of 1.5 mm2 secundary conductor (m): 10

Maximum lenght of 2.5 mm2 secundary conductor (m): 15



#### **Constant Current Power** Supply for LED. 25W

adjustable 350/500/700mA I-10V switch or push dimming.

Maximum lenght of 1.5 mm2 secundary conductor (m): 10

Maximum lenght of 2.5 mm2 secundary conductor (m): 15

# **Constant Current Power** Supply for LED. 25-50W Continuous current power supply of 25W, 120-240V - 50/60Hz with power current selected through

Continuous current power supply of 25-50W, 220/240V - 50/60Hz with power current selected through adjustable 350/500/550/650/700/750/850/ 900/1050mA Dali switch, 1-10V witch or such dimski

60.8530

switch or push dimming. Maximum lenght of 1.5 mm2 secundary conductor (m): 10

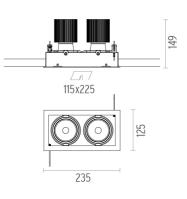
Maximum lenght of 2.5 mm2 secundary conductor (m): 15



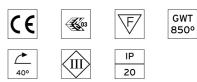
#### **Battery Trim Small 2L** designed by F.A. Porsche

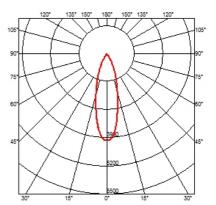
Embedded luminaire with multiple optic bodies for LED light source. Power supply not included. Requires one power supply for each optic body.

04.6475.20A - 2x1312lm	Matt white
04.6475.08A - 2x1312lm	Mercury
04.6475.14A - 2x1312lm	Matt black



#### CERTIFICATIONS







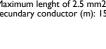
# 60.9073

#### **Continuous current** power supply of 13-42W

Continuous current power supply of 13-42W, 220/240V - 50/60Hz with power current selected through adjustable 300/ 350/400/450/500/550/600/650/700/ 750/800/850/900/950/1000/1050 mA.

Maximum lenght of 1.5 mm2 secundary conductor (m): 10

Maximum lenght of 2.5 mm2 secundary conductor (m): 15



# FLOS

Battery Trim Small 2L . Lamps

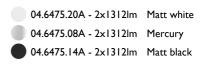


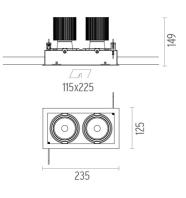
LED Array LED Socket: Special base Lamp type: LED Array



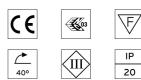
**Battery Trim Small 2L** designed by F.A. Porsche

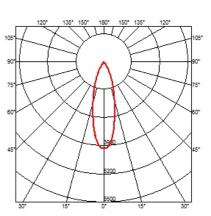
Embedded luminaire with multiple optic bodies for LED light source. Power supply not included. Requires one power supply for each optic body.





## CERTIFICATIONS





GWT

850°