

BATTERY NO TRIM LARGE 2L

Number of heads 2

Mounting Ceiling recessed

Lamps description 2 x CDM-TC G8.5 Max 70W

Voltage (V) 220/240 Environment Indoor

Notes Pre-installation frame must be ordered separately

OPTICAL

Light controller descriptionProtection glassReflector finishAluminumAimingAdjustableLight distribution symmetrySymmetricBeam angle36° Flood

ELECTRICAL


Control gear availability Separate item

Control gear type Conventional, Electronic

Control gear mountingRemoteEmergencyWithoutInsulation classClass I

PHYSICAL

Recessed depth (mm) 222
Construction material Aluminium
Weight (kg) 3,39

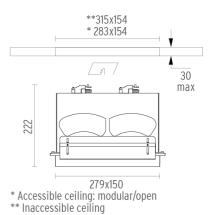




Battery No Trim Large 2L designed by F.A. Porsche

Metal halide lamp recessed downlight. Remote control gear not included

04.6126.20.NT Matt white
04.6126.08.NT Mercury
04.6126.14.NT Matt black



CERTIFICATIONS

















Flos.architectural@flos.com www.flos.com



Battery No Trim Large 2L. Accessories

Optical









08.8025.20 08.8029.20 designed by F.A. Porsche Metal halide lamp recessed downlight.

08.8025.08

08.8029.14

Honeycomb

08.8029.08

Remote control gear not included

Elliptical light distribution lens

08.8025.14

Elliptical light distribution lens Anti-glare grid made of in 4mm thick tempered glass. aluminium cells.

Screening cylinder

08.8030.20

08.8030.08

08.8030.14

Screening cylinder with rotating pin in a black thermoplastic material

04.6126.20.NT Matt white Mercury 04.6126.08.NT 04.6126.14.NT Matt black







08.8027.20.AO

08.8027.20.AC 08.8027.08.AC 08.8027.20.AM 08.8027.08.AM

08.8027.14.AM

08.8027.14.AO

08.8027.08.AO

Sky blue filter

08.8027.14.AC

Sky blue filter

Amber filter

**315x154 * 283x154 L9 / 30 max <u>f</u> 222 279x150 * Accessible ceiling: modular/open ** Inaccessible ceiling

CERTIFICATIONS









GWT 850°





ΙP 23

Blue filter

Blue filter

Amber filter

Flos.architectural@flos.com www.flos.com



Battery No Trim Large 2L. Accessories



Flos.architectural@flos.com www.flos.com



Battery No Trim Large 2L. Accessories



08.8027.20.ND

08.8027.08.ND

08.8027.14.ND

Neodimium

Neodimium

Mounting



08.8085.00

Pre-installation frame

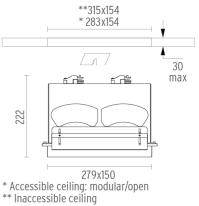
Pre-installation frame large 2 lights



Battery No Trim Large 2L designed by F.A. Porsche

Metal halide lamp recessed downlight. Remote control gear not included

04.6126.20.NT Matt white 04.6126.08.NT Mercury 04.6126.14.NT Matt black



CERTIFICATIONS



















Battery No Trim Large 2L. Lamps



60.6483 CDM-TC

Lamp Watt:

35 W

Lamp category:

Metal halide

Socket:

G8.5

Color temperature (K):

3000 °K

Catalog reference:

60.6483

Lamp type:

CDM-TC



60.6484

CDM-TC

Lamp Watt:

70 W

Lamp category:

Metal halide

Socket:

G8.5

Color temperature (K):

3000 °K

Catalog reference:

60.6484

Lamp type:

CDM-TC



60.6127

CDM-TC

Lamp Watt:

20 W

Lamp category:

Metal halide

Socket:

G8.5

Color temperature (K):

3000 °K

Catalog reference:

60.6127

Lamp type:

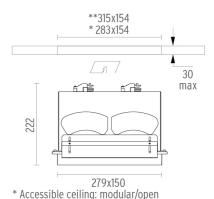
CDM-TC



Battery No Trim Large 2L designed by F.A. Porsche

Metal halide lamp recessed downlight. Remote control gear not included

04.6126.20.NT Matt white 04.6126.08.NT Mercury 04.6126.14.NT Matt black



CERTIFICATIONS









ΙP

23







Flos.architectural@flos.com www.flos.com

^{**} Inaccessible ceiling