

LIGHT SHADOW ADJUSTABLE TRIM 2 SPOTS OPTIC SPOT

Mounting Ceiling recessed

Lamps descriptionPower LED 5,4W 560 lm 3000K CRI 90Luminaire luminous fluxExtreme Cut-off. See reference number

Environment Indoor

Notes Pre-installation frame not required.

OPTICAL

Adjustable
Light distribution symmetry
Symmetric
Beam angle
10° Spot

ELECTRICAL

Transformer availability Included
Transformer mounting Remote
Transformer type Electronic
Emergency Without
Insulation class Class II

PHYSICAL

 Recessed depth (mm)
 75

 Weight (kg)
 0,25



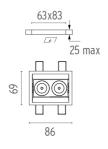


Light Shadow Adjustable Trim 2 Spots Optic Spot

designed by FLOS Architectural

Recessed integrated luminaire with 2 LED lighting spots. Remote power supply included.

03.8888.40 - 432lm	White / White
03.8888.14 - 432lm	Black / White
03.8890.40 - 435lm	White / Chrome
03.8890.14 - 435lm	Black / Chrome
03.8891.40 - 429lm	White / Matt Gold
03.8891.14 - 429lm	Black / Matt Gold
3.8889.40 - 423 lm	White / Black
03.8889.14 - 423lm	Black / Black





CERTIFICATIONS





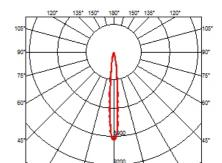














Light Shadow Adjustable Trim 2 Spots Optic Spot . Lamps



Power LED

Lamp category:

LED

Socket:

Special base

Lamp type:

Power LED

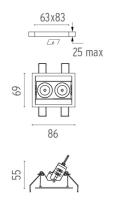


Light Shadow Adjustable Trim 2 Spots Optic Spot

designed by FLOS Architectural

Recessed integrated luminaire with 2 LED lighting spots. Remote power supply included.

03.8888.40 - 432lm	White / White
03.8888.14 - 432lm	Black / White
03.8890.40 - 435lm	White / Chrome
03.8890.14 - 435lm	Black / Chrome
03.8891.40 - 429lm	White / Matt Gold
03.8891.14 - 429lm	Black / Matt Gold
0 3.8889.40 - 423lm	White / Black
03.8889.14 - 423lm	Black / Black



CERTIFICATIONS















