

LIGHT SUPPLY FIXED NO TRIM

Number of heads

Mounting Ceiling recessed

LED Array High Performances 29W 2929 Im 4000K CRI 90 Lamps description

Luminaire luminous flux Extreme Cut-off. See reference number

Voltage (V) 220/240 **Environment** Indoor

Notes Pre-installation frame. To be ordered separately.

OPTICAL


Aiming Fixed Light distribution symmetry Symmetric

ELECTRICAL

Transformer availability Included **Transformer mounting** Remote Transformer type Electronic **Emergency** Without Insulation class Class II

PHYSICAL

Cutout diameter (mm) 156 Recessed depth (mm) 277 **Construction material** Aluminium Weight (kg) 0,98

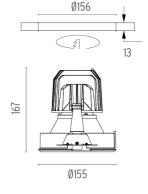




Light Supply Fixed No Trim designed by FLOS Architectural

Embedded luminaire for LED light source. Remote 220/240V power supply included.





CERTIFICATIONS











Flos.architectural@flos.com www.flos.com



Light Supply Fixed No Trim. Accessories

Mounting



08.8359.00

Pre-installation frame

Pre-installation frame.

Light Supply Fixed No Trim. Lamps



LED Array

Lamp category:

LED

Socket:

Special base

Lamp type:

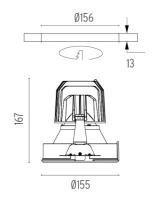
LED Array



Light Supply Fixed No Trim designed by FLOS Architectural

Embedded luminaire for LED light source. Remote 220/240V power supply included.

03.6825.40A - 62° - 1549lm White 03.6825.06A - 47° - 1828lm Aluminum



CERTIFICATIONS













Flos.architectural@flos.com www.flos.com