FLOS

LIGHT SUPPLY ADJUSTABLE NO TRIM DIMMABLE

Number of heads	1
Mounting	Ceiling recessed
Lamps description	LED Array High Performances 30,1 W 2929 Im 4000K CRI 90
Luminaire luminous flux	Extreme Cut-off. See reference number
Voltage (V)	220/240
Environment	Indoor
Notes	Pre-installation frame or Soft Architecture installation plate for No Trim installation. To be ordered separately.

OPTICAL

AimingAdjustableLight distribution symmetrySymmetricBeam angleI3° Spot

ELECTRICAL

Transformer availability Transformer mounting Transformer type Emergency Insulation class

PHYSICAL

Cutout diameter (mm) Recessed depth (mm) Construction material Weight (kg) 156 239 Aluminium 1,01

Included

Remote

Without

Class II

Electronic dimmable 1-10V, Electronic dimmable dali

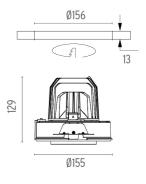




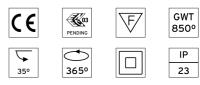
designed by FLOS Architectural

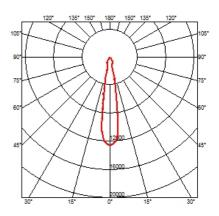
Embedded luminaire for LED light source. Remote 220/240V power supply included.






CERTIFICATIONS





FLOS

Light Supply Adjustable No Trim Dimmable . Accessories



FLOS

Light Supply Adjustable No Trim Dimmable . Accessories

Mounting





08.8119.00

SA.6600.1

Pre-installation frame

Pre-installation frame.

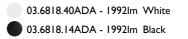
Soft Architecture installation plate Soft Architecture installation plate for integration in plasterboard.



Light Supply Adjustable No Trim Dimmable

designed by FLOS Architectural

Embedded luminaire for LED light source. Remote 220/240V power supply included.



Light Supply Adjustable No Trim Dimmable . Lamps



LED Array LED Socket: Special base Lamp type: LED Array

