# FLOS

## LIGHT SUPPLY ADJUSTABLE TRIM DIMMABLE

L

Adjustable

Symmetric

37° Flood

Included

Remote

Without

Class II

Number of heads Mounting Lamps description Luminaire luminous flux Voltage (V) Environment

Ceiling recessed LED Array High Performances 30,1W 3402 Im 3000K CRI 80 Extreme Cut-off. See reference number 220/240 Indoor

Electronic dimmable 1-10V, Electronic dimmable dali

## OPTICAL


Aiming Light distribution symmetry Beam angle

## ELECTRICAL

Transformer availability Transformer mounting Transformer type Emergency Insulation class

#### PHYSICAL

Cutout diameter (mm) Recessed depth (mm) Construction material Weight (kg) 156 239 Aluminium 1,01

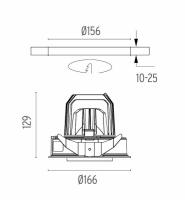




Light Supply Adjustable Trim Dimmable designed by FLOS Architectural

Embedded luminaire for LED light source. Remote 220/240V power supply included.

03.6802.40ADA - 2250lm White 03.6802.14ADA - 2250lm Black



# CERTIFICATIONS


 $\checkmark$ 

35°



# FLOS

# Light Supply Adjustable Trim Dimmable . Accessories



Light Supply Adjustable spare reflector. Medium

Light Supply Adjustable spare reflector. Flood

Highly-efficient cylinder

# FLOS

## Light Supply Adjustable Trim Dimmable . Lamps



LED Array LED Socket: Special base Lamp type: LED Array



Light Supply Adjustable Trim Dimmable designed by FLOS Architectural

Embedded luminaire for LED light source. Remote 220/240V power supply included.

03.6802.40ADA - 2250lm White 03.6802.14ADA - 2250lm Black

