

LIGHT SUPPLY FIXED NO TRIM DIMMABLE

Number of heads

Mounting Ceiling recessed

Lamps description Phosphor LED 28W 3000 Im 4000K CRI 80 Luminaire luminous flux Extreme Cut-off. See reference number

Voltage (V) 220/240 **Environment** Indoor

Pre-installation frame or Soft Architecture installation plate for No Trim installation. Have to be ordered separately. Notes

OPTICAL

Aiming Fixed Light distribution symmetry Symmetric

ELECTRICAL

Transformer availability Included Transformer mounting Remote


Electronic dimmable I-I0V, Electronic dimmable dali Transformer type

Without **Emergency** Class II **Insulation class**

PHYSICAL

156 Cutout diameter (mm) 277 Recessed depth (mm) **Construction material** Aluminium

Weight (kg) 0,98

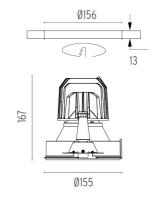




Light Supply Fixed No Trim Dimmable designed by FLOS Architectural

Recessed luminaire with integrated Phosphor LED light source. Remote 220/240V driver included.





CERTIFICATIONS











Flos.architectural@flos.com www.flos.com



Light Supply Fixed No Trim Dimmable . Accessories

Mounting





08.8359.00

Pre-installation frame

Pre-installation frame.

SA.6610.1

Soft Architecture installation plate

Soft Architecture installation plate for integration in plasterboard.

Light Supply Fixed No Trim Dimmable . Lamps



Phosphor LED
Lamp category:
LED

Lamp type:

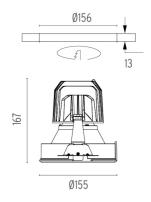
Phosphor LED



Light Supply Fixed No Trim Dimmable designed by FLOS Architectural

Recessed luminaire with integrated Phosphor LED light source. Remote 220/240V driver included.

03.6625.40.DA - 65° - 1696lm White 03.6625.06.DA - 48° - 2270lm Aluminum



CERTIFICATIONS









Flos.architectural@flos.com www.flos.com