

LIGHT SUPPLY ADJUSTABLE NO TRIM DIMMABLE

Number of heads

Mounting Ceiling recessed

Lamps description Phosphor LED 28W 3000 Im 4000K CRI 80 Luminaire luminous flux Extreme Cut-off. See reference number

Voltage (V) 220/240 **Environment** Indoor

Pre-installation frame or Soft Architecture installation plate for No Trim installation. Have to be ordered separately. Notes

OPTICAL

Aiming Adjustable Light distribution symmetry Symmetric 33° Flood Beam angle

ELECTRICAL

Transformer availability Included **Transformer mounting** Remote

Electronic dimmable I-10V, Electronic dimmable dali Transformer type

Without **Emergency Insulation class** Class II

PHYSICAL

Cutout diameter (mm) 156 Recessed depth (mm) 239 **Construction material** Aluminium Weight (kg) 1,01



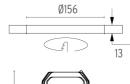


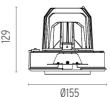
Light Supply Adjustable No Trim Dimmable

designed by FLOS Architectural

Recessed luminaire with integrated Phosphor LED light source. Remote 220/240V driver included.

03.6620.40.DA - 1725lm White 03.6620.14.DA - 1725lm Black





CERTIFICATIONS







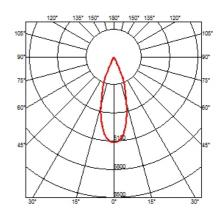














Light Supply Adjustable No Trim Dimmable . Accessories

Optical









08.8049.14

08.8377.14

08.8242.14

Light Supply Adjustable No Trim Dimmable

Honeycomb. Small Cells

Honeycomb. Big Cells

Screening crosspiece

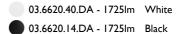
designed by FLOS Architectural

Recessed luminaire with integrated Phosphor LED light source. Remote 220/240V driver included.













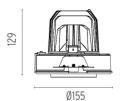




08.8117.68

08.8118.68

08.8413.00



Flood lens

Elliptical lens

Light Supply Adjustable spare reflector. Spot









35°



365°



GWT 850°

ΙP

23

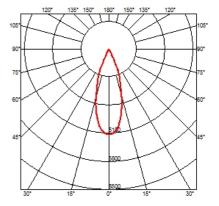


08.8414.00

08.8415.00

Light Supply Adjustable spare reflector. Medium

Light Supply Adjustable spare reflector. Flood



Flos.architectural@flos.com www.flos.com



Light Supply Adjustable No Trim Dimmable . Accessories

Mounting





08.8119.00

SA.6600.1

Pre-installation frame

Pre-installation frame.

Soft Architecture installation plate

Soft Architecture installation plate for integration in plasterboard.



Light Supply Adjustable No Trim Dimmable

designed by FLOS Architectural

Recessed luminaire with integrated Phosphor LED light source. Remote 220/240V driver included.

03.6620.40.DA - 1725lm White
03.6620.14.DA - 1725lm Black

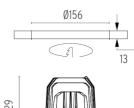
Light Supply Adjustable No Trim Dimmable . Lamps

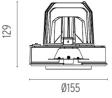


Phosphor LED
Lamp category:
LED

Lamp type:

Phosphor LED





CERTIFICATIONS







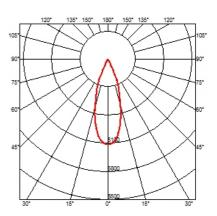












Flos.architectural@flos.com www.flos.com