FLOS

LIGHT SUPPLY ADJUSTABLE NO TRIM DIMMABLE

Number of heads	1	
Mounting	Ceiling recessed	
Lamps description	Phosphor LED 28W 3000 Im 4000K CRI 80	
Luminaire luminous flux	Extreme Cut-off. See reference number	
Voltage (V)	220/240	
Environment	Indoor	
Notes	Pre-installation frame or Soft Architecture installation plate for No Trim installation. Have to be ordered separately.	

Adjustable

Symmetric

16° Spot

Included

Remote

Without

Class II

Electronic dimmable 1-10V, Electronic dimmable dali

OPTICAL

Aiming Light distribution symmetry Beam angle

ELECTRICAL

Transformer availability Transformer mounting Transformer type Emergency Insulation class

PHYSICAL

Cutout diameter (mm) **Recessed depth (mm) Construction material** Weight (kg)





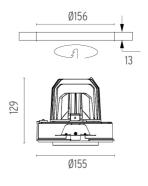


Light Supply Adjustable No Trim Dimmable

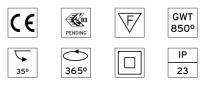
designed by FLOS Architectural

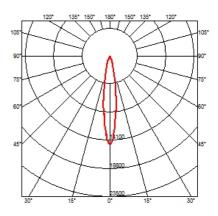
Recessed luminaire with integrated Phosphor LED light source. Remote 220/240V driver included.





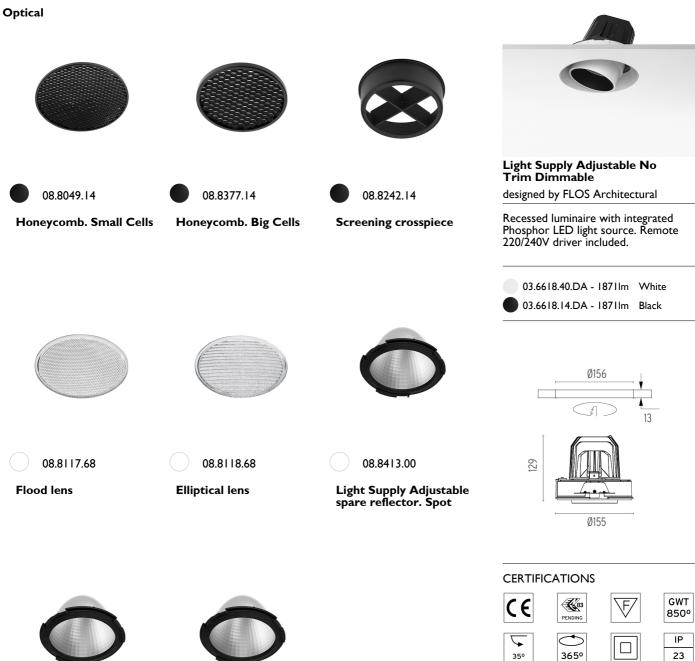
CERTIFICATIONS





FI

Light Supply Adjustable No Trim Dimmable . Accessories



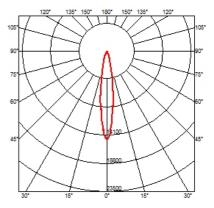
08.8414.00

Light Supply Adjustable spare reflector. Medium



08.8415.00

Light Supply Adjustable spare reflector. Flood



FLOS

Light Supply Adjustable No Trim Dimmable . Accessories

Mounting





08.8119.00

SA.6600.1

Pre-installation frame

Pre-installation frame.

Soft Architecture installation plate Soft Architecture installation plate for integration in plasterboard.



Light Supply Adjustable No Trim Dimmable

designed by FLOS Architectural

Recessed luminaire with integrated Phosphor LED light source. Remote 220/240V driver included.

03.6618.40.DA - 18711m	White
03.6618.14.DA - 18711m	Black

Light Supply Adjustable No Trim Dimmable . Lamps



Phosphor LED Lamp category: LED Lamp type: Phosphor LED

