## FLOS

### LIGHT SUPPLY ADJUSTABLE NO TRIM DIMMABLE

Number of heads	1		
Mounting	Ceiling recessed		
Lamps description	Phosphor LED 28W 3000 Im 3000K CRI 80		
Luminaire luminous flux	Extreme Cut-off. See reference number		
Voltage (V)	220/240		
Environment	Indoor		
Notes	Pre-installation frame or Soft Architecture installation plate for No Trim installation. Have to be ordered separately.		

Adjustable

Symmetric

16° Spot

Included

Remote

Without

Class II

Electronic dimmable 1-10V, Electronic dimmable dali

#### OPTICAL

Aiming Light distribution symmetry Beam angle

ELECTRICAL

**Transformer availability Transformer mounting** Transformer type Emergency Insulation class

PHYSICAL

Cutout diameter (mm) **Recessed depth (mm) Construction material** Weight (kg)

156 239 Aluminium 1,01

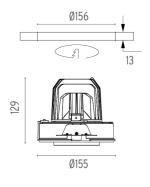




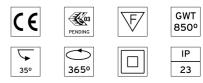
designed by FLOS Architectural

Recessed luminaire with integrated Phosphor LED light source. Remote 220/240V driver included.






#### CERTIFICATIONS



# FLOS

#### Light Supply Adjustable No Trim Dimmable . Accessories



08.8414.00

Light Supply Adjustable spare reflector. Medium



08.8415.00

Light Supply Adjustable spare reflector. Flood

# FLOS

#### Light Supply Adjustable No Trim Dimmable . Accessories

#### Mounting





08.8119.00

SA.6600.1

Pre-installation frame

Pre-installation frame.

Soft Architecture installation plate Soft Architecture installation plate for integration in plasterboard.



Light Supply Adjustable No Trim Dimmable

designed by FLOS Architectural

Recessed luminaire with integrated Phosphor LED light source. Remote 220/240V driver included.

03.6615.40.DA - 18711m	White	
03.6615.14.DA - 18711m	Black	

### Light Supply Adjustable No Trim Dimmable . Lamps



Phosphor LED Lamp category: LED Lamp type: Phosphor LED

