FLOS

LIGHT SHOOTER HP ADJUSTABLE NO TRIM

Number of heads	I
Mounting	Ceiling re
Lamps description	Power LE
Luminaire luminous flux	Extreme (
Voltage (V)	220/240
Environment	Indoor
Notes	LED: All t installatio

ecessed ED 11W 1060 lm 3000K CRI 90 Cut-off. See reference number the models include an accessory for IP54. Preinstallation frame included in No Trim versions.

OPTICAL

Aiming Adjustable Light distribution symmetry Symmetric Beam angle 14° Spot

ELECTRICAL

Transformer availability Transformer mounting Transformer type Emergency Insulation class

PHYSICAL

Cutout diameter (mm)
Recessed depth (mm)
Construction material
Weight (kg)




Included

Remote

Electronic

ut diameter (mm)	
ssed depth (mm)	
truction material	
ght (kg)	



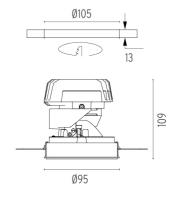


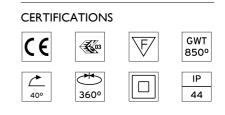


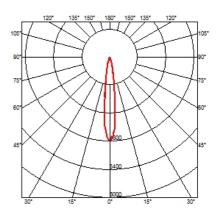
Light Shooter HP Adjustable No Trim designed by FLOS Architectural

High-performance embedded light fixture for LED light source. Remote 220-240V power supply included.









FLOS

Light Shooter HP Adjustable No Trim . Accessories

Optical





08.8041.68

08.8412.14

Elliptical light distribution lens

Honeycomb

Elliptical light distribution lens in 4mm thick tempered glass.

"Honeycomb" anti-glare grid made of aluminium cells.

Light Shooter HP Adjustable No Trim . Lamps



Power LED Lamp category: LED Socket: Special base Lamp type: Power LED



Light Shooter HP Adjustable No Trim designed by FLOS Architectural

High-performance embedded light fixture for LED light source. Remote 220-240V power supply included.



