

LIGHT SHOOTER HP ADJUSTABLE TRIM

Number of heads

Mounting Ceiling recessed

Lamps descriptionPower LED 11W 910 Im 2700K CRI 90Luminaire luminous fluxExtreme Cut-off. See reference number

Voltage (V) 220/240 Environment Indoor

Notes LED: All the models include an accessory for IP54.

OPTICAL


Aiming Adjustable
Light distribution symmetry Symmetric
Beam angle 29° Flood

ELECTRICAL

Transformer availability Included
Transformer mounting Remote
Transformer type Electronic
Emergency Without
Insulation class Class II

PHYSICAL

Cutout diameter (mm)102Recessed depth (mm)170Construction materialAluminiumWeight (kg)0,45

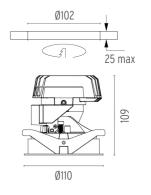




Light Shooter HP Adjustable Trim designed by FLOS Architectural

High-performance embedded light fixture for LED light source. Remote 220-240V power supply included.

03.6563.40 - 592lm White
03.6563.14 - 592lm Black



CERTIFICATIONS





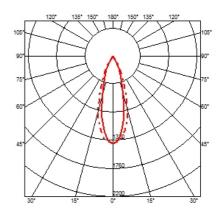












Flos.architectural@flos.com www.flos.com



Light Shooter HP Adjustable Trim . Accessories

Optical





08.8041.68

Elliptical light distribution lens

Elliptical light distribution lens in 4mm thick tempered glass.

08.8412.14

Honeycomb

"Honeycomb" anti-glare grid made of aluminium cells.

Light Shooter HP Adjustable Trim . Lamps



Power LED

Lamp category:

LED

Socket:

Special base

Lamp type:

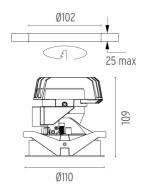
Power LED



Light Shooter HP Adjustable Trim designed by FLOS Architectural

High-performance embedded light fixture for LED light source. Remote 220-240V power supply included.

03.6563.40 - 592lm White
03.6563.14 - 592lm Black



CERTIFICATIONS









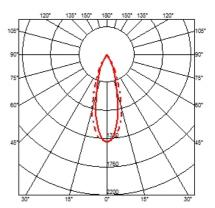
ΙP

44









Flos.architectural@flos.com www.flos.com