

LIGHT SHOOTER ADJUSTABLE NO TRIM DIMMABLE

Number of heads

Mounting Ceiling recessed

Lamps descriptionPower LED 10W 850 Im 2700K CRI 90Luminaire luminous fluxExtreme Cut-off. See reference number

Voltage (V) 220/240 Environment Indoor

Notes LED: All the models include an accessory for IP54. Pre-

installation frame included in No Trim versions.

OPTICAL

Aiming Adjustable
Light distribution symmetry Symmetric
Beam angle 25° Flood

ELECTRICAL

Transformer availability Included Transformer mounting Remote

Transformer type Electronic, Electronic dimmable, Electronic dimmable

I-10V, Electronic dimmable dali

Emergency Without Insulation class Class II

PHYSICAL

Cutout diameter (mm) 105
Recessed depth (mm) 170
Construction material Aluminium
Weight (kg) 0,45





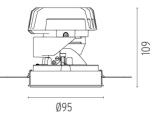
Light Shooter Adjustable No Trim Dimmable

designed by FLOS Architectural

High-performance embedded light fixture for LED light source. Remote 220-240V power supply included.

03.6524.40.ADA - 473lm White
03.6524.14.ADA - 473lm Black





CERTIFICATIONS







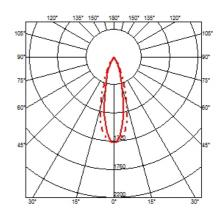














Light Shooter Adjustable No Trim Dimmable . Accessories

Optical





08.8041.68

Elliptical light distribution lens

Elliptical light distribution lens in 4mm thick tempered glass.

08.8412.14

Honeycomb

"Honeycomb" anti-glare grid

made of aluminium cells.

03.6524.40.ADA - 473lm White 03.6524.14.ADA - 473lm Black

Light Shooter Adjustable No Trim Dimmable

designed by FLOS Architectural High-performance embedded light

fixture for LED light source. Remote

220-240V power supply included.

Light Shooter Adjustable No Trim Dimmable . Lamps



Power LED

Lamp category:

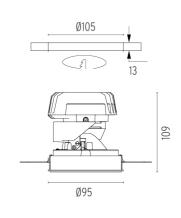
LED

Socket:

Special base

Lamp type:

Power LED



CERTIFICATIONS







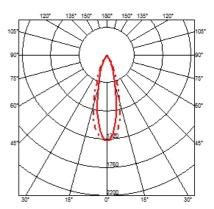












Flos.architectural@flos.com www.flos.com