FLOS

KAP Ø105

Number of heads

Mounting Ceiling recessed

Lamps descriptionPhosphor LED 15,6W 1300 lm 2700K CRI 98Luminaire luminous fluxExtreme Cut-off. See reference number

Environment Indoo

Notes Conventional pre-installation frame and/or Fast&Perfect.

To be ordered separately.

OPTICAL

Light controller descriptionReflectorAimingFixedLight distribution symmetrySymmetricBeam angle37°

ELECTRICAL

Transformer availability Included
Transformer mounting Remote
Transformer type Electronic
Emergency Without
Insulation class Class II

PHYSICAL

Cutout diameter (mm)130Diameter (mm)105Recessed depth (mm)195

Construction material Die-cast aluminum

Weight (kg) 0,83

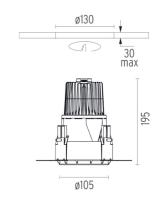




Kap Ø105 designed by FLOS Architectural

Recessed luminaire with LED light source. Remote electronic transformer 220/240V included.

03.4494.BIB - 617lm White
03.4494.GLB - 634lm Gold
03.4494.BUB - 341lm Blue
03.4494.74B - 383lm Black
03.4494.CUB - 730lm Copper



CERTIFICATIONS



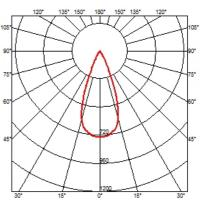












Flos.architectural@flos.com



Kap Ø105. Accessories

Mounting





HOW TO ORDER



08.8420.00

Installation can for concrete KAP ø105



Installation frame No Trim





08.9101.00

Fast&Perfect tool ø153

08.9104.00

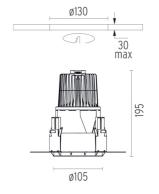
Installation frame No Trim



Kap Ø105 designed by FLOS Architectural

Recessed luminaire with LED light source. Remote electronic transformer 220/240V included.

03.4494.B1B - 617lm White
03.4494.GLB - 634lm Gold
03.4494.BUB - 341lm Blue
03.4494.74B - 383lm Black
03.4494.CUB - 730lm Copper



CERTIFICATIONS



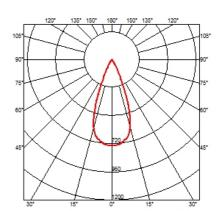














Kap Ø105. Lamps

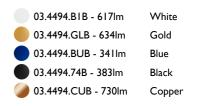


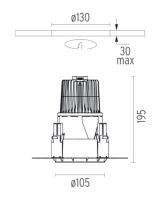
Phosphor LED
Lamp category:
LED
Lamp type:
Phosphor LED



Kap Ø105 designed by FLOS Architectural

Recessed luminaire with LED light source. Remote electronic transformer 220/240V included.





CERTIFICATIONS













